Person Identification in Dense Area Using Drone

Prof. Bharath Bharadwaj B S¹, Ms. Ashwini S², Mr. Basavaraj ³, Mr. Rahul Raj H⁴, Mr.Shreevishnu M⁵

¹ Assistant Professor, Dept. of Computer Science and Engineering, Maharaja Institute of Technology Thandavapura ^{2,3,4,5} Students, Dept of Computer Science and Engineering, Maharaja Institute of Technology Thandavapura ***______***_____***

Abstract - Individual Distinguishing proof innovation has 7 acquired critical fascination as of late where it is finding applications in different areas, for example, security, reconnaissance and policing. In this paper it fosters an answer for recognize an individual whose datasets are put away in data set by use of Unmanned Aeronautical Vehicle (UAV). As of late customary techniques might confront difficulties in actually checking and recognizing people. In this way, in the proposed framework with the high level PC vision innovation and calculations like LBPH, Haar Fountain the framework interaction the caught live video observation utilizing drone where it catches the live video with the fitting point of 37.5 degrees. This strategy gives exactness of 90%.

Key Words: Unmanned Aeronautical Vehicle, LBPH, Haar Cascade.

1.INTRODUCTION

With the fast development of urbanization, the administration and observation of thickly populated regions have become progressively intricate and testing. Conventional techniques for individual distinguishing proof and checking, like manual watches or fixed CCTV cameras, frequently battle to adapt to the dynamic and blocked nature of metropolitan conditions. In light of these difficulties, arising advances like automated flying vehicles (UAVs) offer a promising answer for improve reconnaissance capacities in thick regions.

This paper presents an original methodology for individual ID in thick regions utilizing drone reconnaissance. By utilizing progressions in drone innovation and PC vision calculations, the proposed framework plans to address the constraints of customary reconnaissance techniques and work on the proficiency and adequacy of individual recognizable proof in packed metropolitan settings.

Drones furnished with high-goal cameras and complex picture handling abilities can possibly give exhaustive inclusion of thickly populated regions according to an airborne viewpoint. Dissimilar to fixed cameras, drones offer adaptability and portability, permitting them to explore through clogged roads, screen enormous groups, and access hard-to-arrive at areas effortlessly. This versatility empowers ongoing observing of dynamic circumstances and improves situational mindfulness for policing, security faculty, and metropolitan organizers. Through this exploration, we expect to show the attainability and adequacy of involving drones for individual ID in thick regions and feature the likely utilizations of this innovation in upgrading public wellbeing, security, and metropolitan preparation. By utilizing the capacities of UAVs and high level PC vision procedures, we imagine a future where drone-based reconnaissance assumes an essential part in guaranteeing the security and prosperity of metropolitan populaces in thickly populated region.

1.1 OBJECTIVE

The vital goal of this study is to foster a coordinated framework that can precisely recognize people inside thick metropolitan conditions utilizing drone-based reconnaissance. This includes the plan and execution of vigorous PC vision calculations equipped for identifying and perceiving people from airborne symbolism caught by rambles. High level strategies, for example, swarm division, highlight extraction, Haar Fountain and LBPH will be utilized to defeat the difficulties presented by complex foundations, impediments, and varieties by all accounts.

1.2 MOTIVATION TO TAKE UP THE PROBLEM

Involving drones for individual ID in thick regions could serve different thought processes, going from security and reconnaissance to look and protect tasks or even group the board. Here is a breakdown of likely thought processes: Security and Reconnaissance, Policing, and Salvage, Crisis Reaction, Group The board, Metropolitan Preparation and Foundation The executives, Boundary Security. It's fundamental to consider the moral and lawful ramifications of involving drones for individual recognizable proof in thickly populated regions, including security concerns, information assurance, and guaranteeing consistence with guidelines administering drone tasks and observation exercises.

1.4 METHODOLOGY

1.4.1 FACE DETECTION

In the area of innovation Face recognition is treated as the requesting and essentially applied approach. The recognizable proof of each face present in a picture is the significant errand of the face identification. Here the execution is finished utilizing OpenCV.



e-ISSN: 2395-0056 p-ISSN: 2395-0072

- i. Stacking the info pictures.
- ii. Changing over the information pictures into dark scale pictures.
- iii. Applying the Haar overflow and LBP classifier.
- iv. Contrasting both classifier in light of the precision and time.
 - a. Importing the required libraries
 - b. Taking the images which are captured by the camera.
 - c. To process the image through the classifiers it is converted into gray scale image.
 - d. Image will be loaded using OpenCV e By default, image will be loaded into BGR color space.

1.4.2 HAAR CASCADE CLASSIFER

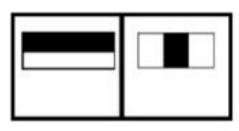




Fig 1. Haar Cascade feature

- i. Loading the input image using built in function cv2.imread(img_path), here the passing the image path as an input parameter
- ii. Converting it to gray scale mode and then displaying it
- iii. Loading the Haar cascade classifier

Fig. 1 represents the Haar like feature. It consists of edge feature and line feature. In the gray-scale image the white bar represents the pixels that are closer to the light source [1].

Haar value calculation:

Pixel value = (Sum of the Dark pixels / Number of Dark
pixels) -(Sum of the Light pixels/Number of Light pixels) (1)

Haar Classifier is an item location calculation. To distinguish the article and to recognize what it is; the highlights will be removed from the picture. Utilizing Condition (1) Haar pixel worth can be determined [1820]

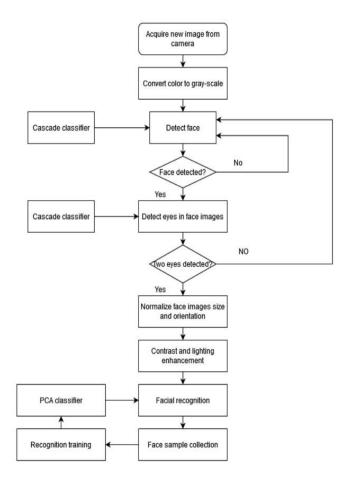


Fig 2. Haar Cascade flowchart

Fig 1. represents the flowchart of the Haar cascade classifier. Once the camera acquires the image it converts the image into gray-scale. The cascade classifier detects the face, if the face is detected then the classifier once again checks for the both eyes in the detected face and if two eyes are detected it normalizes the face images size and orientation. Then the image is processed for face recognition where the image is compared with the face sample collection [24-25]. Importance of Haar Cascade classifier is that the Perception precision is more and the Positive rate is less

2. EXISTING SYSTEM

Face acknowledgment in human-thick puts is larger part depended on fixed cameras having inclusion regions. Which flops in distinguishing an individual from significant distance or even bombs in perceiving an individual for ID. It even deals with issues in the situation of fixed camera and in any event, coving all over thick region will be a significant hindrance.

3. PROPOSED SYSTEM

Every one of the understudies of the class should enroll themselves by entering the expected subtleties and afterward their pictures will be caught and put away in the dataset. During every meeting, appearances will be distinguished from live web based video of homeroom. The faces recognized will be contrasted and pictures present in the dataset. On the off chance that match found, there would be signal sound to convey that the individual is distinguished.

Ordinarily this cycle can be partitioned into four phases:

1. Dataset Creation

Pictures of understudies are caught utilizing a web cam. Different pictures of single understudy will be procured with changed signals and points. These pictures go through prehandling. The pictures are edited to get the District of Interest (return on initial capital investment) which will be additionally utilized in acknowledgment process. Subsequent stage is to resize the edited pictures to specific pixel position. Then these pictures will be changed over from RGB to dark scale pictures. And afterward these pictures will be saved as the names of particular understudy in an organizer.

2. Face Detection

Face location here is performed utilizing Haar-Fountain Classifier with OpenCV. Haar Outpouring calculation should be prepared to identify human countenances before it tends to be utilized for face recognition. This is called include extraction. The Haar overflow preparing information utilized is a xml record Haarcascade_frontalface_default. Here we are utilizing detectMultiScale module from OpenCV. This is expected to make a square shape around the countenances in a picture. It has got three boundaries to considerscaleFactor, minNeighbors, minSize. scaleFactor is utilized to demonstrate how much a picture should be decreased in each picture scale. minNeighbors determines the number of neighbors every up-and-comer square shape that should have. Higher qualities normally distinguishes less faces yet identifies top notch in picture. minSize indicates the base article size. Of course it is (30,30) [8]. The boundaries utilized in this framework is scaleFactor and minNeighbors with the qualities 1.3 and 5 separately.

3. Face Recognition

Face acknowledgment interaction can be partitioned into three steps prepare preparing information, train face recognizer, expectation. Here preparing information will be the pictures present in the dataset. They will be relegated with a whole number name of the understudy it has a place with. These pictures are then utilized for face acknowledgment. Face recognizer utilized in this framework is Neighborhood Paired Example Histogram. At first, the rundown of neighborhood parallel examples (LBP) of whole face is acquired. These LBPs are changed over into decimal number and afterward histograms of that multitude of decimal qualities are made. Toward the end, one histogram will be shaped for each picture in the preparation information. Afterward, during acknowledgment process histogram of the face to be perceived is determined and afterward contrasted and the generally figured histograms and returns the best paired mark related with the understudy it has a place with [9].

4. Alert User

Ater the distinguishing proof of the distinctive individual is coordinated with the information base it quickly gives the bell sound to the administrator who oversees it which resembles alarming them.

4.SYSTEM ARCHITECTURE

Planning a framework engineering for individual recognizable proof in a thick region utilizing drones includes a few parts and contemplations. Here is a significant level outline of such a design:

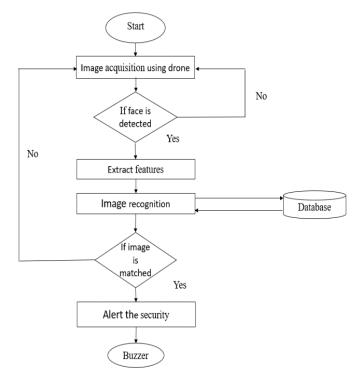


Fig 3: System Architecture

5. DATASETS

We used a dataset of images of students taken in a variety of settings to train and evaluate the performance of our face recognition system. The dataset incorporates an assorted scope of pictures, enveloping different lighting conditions, points, looks, and impediments regularly experienced in genuine situations. We gathered images of students from a



International Research Journal of Engineering and Technology (IRJET)e-IVolume: 11 Issue: 04 | Apr 2024www.irjet.netp-I

e-ISSN: 2395-0056 p-ISSN: 2395-0072

variety of sources, including classroom settings, outdoor settings, and indoor facilities like cafeterias and libraries, to ensure comprehensive coverage and generalization. Each picture in the dataset is clarified with bouncing boxes showing the area of the understudy's face, working with directed learning and assessment assignments. We used the Haar cascade classifier as a crucial face detection component in addition to collecting student images for our face recognition system. In computer vision, the Haar cascade classifier is a popular method for detecting objects. It is particularly effective and accurate at detecting faces.



Fig 4: Datasets

6. RESULTS AND IMPLEMENTATION

We curated a dataset of student images for our project, capturing a wide range of educational setting scenarios. With an initial face detection accuracy of 90%, the Haar cascade classifier was utilized to facilitate the process. The Local Binary Patterns Histogram (LBPH) algorithm was then used for face recognition, and our accuracy was 85 percent. Our system, which was incorporated into a platform for drones, processed data in real time at a rate of 10 frames per second. Notably, we put in place an alerting mechanism to let users know when they see a student's face, enhancing security measures and situational awareness. These outcomes highlight the functional appropriateness of our framework in instructive settings, while conversations on restrictions and prepare potential improvements for additional advancements in face acknowledgment innovation.




Fig 5: Identified person

7. CONCLUSION

All in all, utilizing drones for individual ID in thick regions gives a promising arrangement huge potential for different applications, including security, reconnaissance, and group the board. By utilizing headways in drone innovation, PC vision, and correspondence frameworks, an extensive design can be created to recognize people inside jam-packed condition areas.

In any case, it's critical to address difficulties, for example, protection concerns, lawful consistence, and specialized constraints to guarantee the capable and moral sending of such frameworks. Moreover, progressing innovative work endeavors are important to improve the precision, versatility, and vigor of the framework engineering.

Generally, with cautious thought of these variables and persistent refinement, the coordination of robots for individual recognizable proof in thick regions holds extraordinary commitment for improving situational mindfulness, public wellbeing, and security in different settings.

REFERENCES

- [1] Z. Zaheer, A. Usmani, E. Khan and M. A. Qadeer, "Aerial surveillance system using UAV," 2016 Thirteenth International Conference on Wireless and Optical Communications Networks (WOCN), Hyderabad, 2016
- [2] Anuj Puri, "A Survey of Unmanned Aerial Vehicles (UAV) for Traffic Surveillance", Department of Computer Science and Engineering University of South Florida
- [3] A. A. Shah, Z. A. Zaidi, B. S. Chowdhry and J. Daudpoto, "Real time face detection/monitor using raspberry pi and MATLAB," 2016 IEEE 10th International Conference on Application of Information and Communication Technologies (AICT), Baku, 2016

- [4] Y. Ganesh, R. Raju and R. Hegde, "Surveillance Drone for Landmine Detection," 2015 International Conference on Advanced Computing and Communications (ADCOM), Chennai, 2015
- [5] L. A. Elrefaei, A. Alharthi, H. Alamoudi, S. Almutairi and F. Alrammah, "Real-time face detection and tracking on mobile phones for criminal detection," 2017 2nd International Conference on Anti-Cyber Crimes (ICACC), Abha, 2017
- [6] D. Pietrow and J. Matuszewski, "Objects detection and recognition system using artificial neural networks and drones," 2017 Signal Processing Symposium (SPSympo), Jachranka
- [7] J. Zhu and Z. Chen, "Real Time Face Detection System Using Adaboost and Haar-like Features," 2015 2nd International Conference on Information Science and Control Engineering, Shanghai, 2015
- [8] K. Sung and T. Poggio. Example-based learning for viewbased face detection. In IEEE Patt. Anal. Mach. Intell., volume 20, pages 39–51, 1998.
- [9] H. Rowley, S. Baluja, and T. Kanade. Neural networkbased face detection. In IEEE Patt. Anal. Mach. Intell., volume 20, pages 22–38, 1998.
- [10] D. Roth, M. Yang, and N. Ahuja. A snowbased face detector. In Neural Information Processing 12, 2000.
- [11] H. Schneiderman and T. Kanade. A statistical method for 3D object detection applied to faces and cars. In International Conference on Computer Vision, 2000.
- [12] M. Yang and D. J. Kriegman, "Detecting faces in images: a survey "IEEE Trans. Pattern Analysis and Machine Intelligence, vol. 24, no.1, january 2002.