

# "A Medical System to Identify the Mortality Rates with Hospital ResourcesUsing Machine Learning"

Mr. Hemanth C<sup>1</sup>, Ms. Ananya S<sup>2</sup>, Ms. Jnana Sindhu L<sup>3</sup>, Ms. Manasa BR<sup>4</sup>, Ms. Meghana B<sup>5</sup>

<sup>1</sup> Assistant Professor, Dept. of Computer Science and Engineering, Maharaja Institute of Technology, Thandavapura

<sup>2,3,4,5</sup> Students, Dept, of Computer Science and Engineering, Maharaja Institute of Technology, Thandavapura

**Abstract** - According to the number of mortalities from public health statistics data of the Strategy and Planning Division, had been increasing consecutively every year, so health service is the most important task to reduce the mortality rate for the country's population. Now day's patient death rates are increasing rapidly, because of many factors like diseases, lack of medical facilities, resources, medicines, etc. It's a challenging factor to reduce the death rates in a hospital. So we need a system that will automatically detect the reasons for death rates. This project aims to show an association between mortality and health service using the ECLAT algorithm. We are doing this in the proposed system where we find the relationship between hospital resources and mortality rates. We build a system using Microsoft technologies to help hospitals.

# **1. INTRODUCTION**

With the speedy development of large facts and synthetic intelligence, data evaluation and mining are getting increasingly widely used in animal husbandry. In this system, many multi-source electronic medical record data are collected and used the data analysis and mining technology to realize the intelligent diagnosis system for mortality prediction. The manual process of identifying the reasons for mortality rates is too complex, time-consuming, and expensive. These systems just collect the data, store it n the database, and retrieve the same in the future, but no extraction of useful information which helps the medical practitioners to handle it in a better way. Association (or relation) is probably the higher recognized and most acquainted simple facts technology technique. Here, we make an easy correlation among two or extra items, frequently of an equal kind to identify patterns.

For instance, in market-basket analysis, in which we track human being's shopping habits, we might discover that a consumer continually buys cream after they buy strawberries and consequently recommend that the following time that they purchase strawberries they could additionally want to shop for cream.

In our project Association Learning Algorithm "*Eclat Algorithm*" is used to predict the relationship between different objects using data sets.

#### 1.1 Overview

As mortality rates increase consecutively every year all over, health service is the most important task to reduce the mortality rates It miles an undertaking difficult for the Ministry of Public Health to offer clinical information and modern technology for reducing the mortality of the population. The system's major objective is to analyze hospital data and to find the correlation between hospital resources and mortality rates. The system aims at building a real-time application useful for hospitals to know the factors of increasing death rates. Using data mining strategies, the machine discovers the correlations between offerings and mortality quotes. The proposed system helps full to the scientific departments to reduce the mortality charges. The proposed gadget discovers the hidden correlations among health facility sources such as docs, dentists, pharmacies, nurses, technical nurses, scanning departments, and mortality charges.

## **1.2 Problem Statement**

As mortality rates increase consecutively every year all over, health service is the most important task to reduce the mortality rates. It is a challenging issue for the Ministry of Public Health to provide medical knowledge and modern technology for reducing the mortality of the population.

## 2. EXISTING SYSTEM

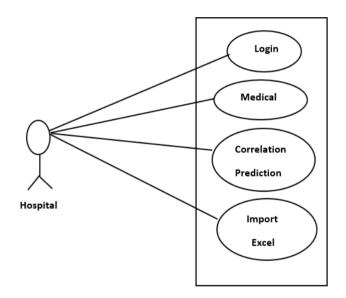
A clinic's crude mortality price seems on the number of deaths that arise in a clinic in any given year and then compares that in opposition to the number of human beings admitted for care in that health center for the same period. The crude mortality fee can then be set as the number of deaths for every 100 sufferers admitted. A clinic control system is software that is used to maintain the day paintingsof hospitals. Online appointment gadget used to eBook appointments online. Most of these existing systems are protection software programs and tools and currently, there's a device that analyzes health facility records and discovers the association between health facility sources and mortality charges.

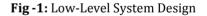


# **3. PROPOSED SYSTEM**

In terms of statistical evaluation, evaluation of the connection between health center assets and mortality is an essential task for public fitness policy deployment. Good health services are the most important task to reduce mortality rates. Machine discovers the correlations between health services and mortality costs using statistics mining techniques. A proposed system is useful to the medical departments so one can lessen the mortality costs. The proposed machine discovers the hidden correlations between hospital sources such as doctors, dentists, pharmacies, nurses, technical nurses, scanning departments, and mortality prices.

# 4. SYSTEM DESIGN





Gadget getting-to-know strategies are used to get correct results. Suitable sickness parameters are used for prediction. Suitable sickness parameters are used for prediction. Appropriate disease parameters are used for prediction. Faster decision-making. The system works for dynamic data using ML techniques.

## **5. MODULE DESCRIPTION**

Electronic Health Records (EHRs) and Clinical Decision Support Systems (CDSSs): EHRs and CDSSs are important tools for managing patient information and providing timely and accurate clinical decision-making support to healthcare providers. This covers topics related to the design, development, and implementation of EHRs and CDSSs, as well as their impact on patient outcomes and mortality rates. Medical Imaging and Diagnostic Technologies: Medical imaging and diagnostic technologies such as MRI, CT, and PET scans play a critical role in the diagnosis and treatment of various medical conditions. It focuses on the development and optimization of these technologies, as well as their impact on patient outcomes and mortality rates.

Telemedicine and Remote Patient Monitoring: Telemedicine and remote patient monitoring technologies have gained significant attention in recent years, particularly in the context of the COVID-19 pandemic. It also covers topics related to the design and implementation of these technologies, as well as their impact on patient outcomes and mortality rates.

Healthcare Information Systems and Analytics: Healthcare information systems and analytics areessential for managing and analyzing large amounts of healthcare data. Medical Devices and Equipment: Medical devices and equipment such as ventilators, infusion pumps, and dialysis machines are critical for managing various medical conditions. Additionally, therelationship between hospital resources and mortalityrates is complex and multifaceted and may depend on various factors such as the type and severity of medical conditions, patient demographics, and healthcare policies and practices.

A module for hospital resources with mortality rate would typically be a software program or system that tracks and manages hospital resources such as beds, medical equipment, and staff, while also providing data on the mortality rate of patients in the hospital.

The module would likely include a database that stores information about hospital resources and patient data. This database would be updated in real-time as new patients are admitted, discharged, or transferred, and ashospital resources are used and replenished. The mortality rate data would be used to monitor the quality of care the hospital provides and identify any areas where improvements may be needed.

The module would likely include data visualizations, such as graphs and charts, to help hospital administrators and medical professionals easily understand the data. Other features that might be included in hospital resources with a mortality rate module could include the ability to schedule staff and equipment, manage patient records and treatment plans, and generate reports on hospital performance. Overall, this module would be a valuable tool for hospital administrators and medical professionals, helping to ensure that patients receive the best possible care while also optimizing the use of hospital resources. International Research Journal of Engineering and Technology (IRJET) Volume: 10 Issue: 05 | May 2023 www.irjet.net

### 6. APRIORI ALGORITHMSteps:

**Step 1**: Scan the records set and decide the guide(s) of each object.

**Step 2**: Use Lk-1 and join Lk-1 to generate the set of candidate k - item sets.

**Step 3**: Scan the candidate k-item set to create support for each candidate k-item set.

**Step 4**: Step 4: Continue adding to the frequent item set until C=Null Set.

**Step 5**: For each item in the frequent item set generate all nonempty subsets.

**Step 6**: For each nonempty subset determine the self-belief. If self-assurance is greater than or equal to this exact confidence.

### 7. APRIORI TID ALGORITHMSteps:

**Step 1**: Establish the minimal level of support the minimal support is the least occurrences of an item set in the dataset that it must have to be deemed frequent. This value is set by the user and is used to filter out infrequent item sets.

**Step 2**: Generate frequent 1-itemsets in this step, we scan the dataset and count the occurrences of each item. We then generate a list of frequent 1-item sets that meet the minimum support threshold.

**Step 3**: Generate a frequent itemset of size k in this step, we generate a candidate itemset of size k by joining the frequent itemset of size k-1. We then scan the dataset to count the occurrences of this candidate itemset and generate a list of frequent item sets of size k that meet the minimum support threshold.

**Step 4**: Repeat step 3 until no more frequent itemset can be generated We continue to generate frequent itemset of size k until no more frequent itemset can be generated. At each iteration, we join the frequent itemset of size k-1 to generate a candidate itemset of size k, count the occurrences of this candidate itemset in the dataset, and generate a list of frequent item sets of size k that meet the minimum support threshold.

**Step 5**: Generate association rules In this step, we generate association rules based on the frequent itemset generated in the previous steps. Association rules are generated by applying a minimum support threshold and a minimum confidence threshold.

These were the steps of the Apriori algorithm. By generating frequent item sets and association rules, we can identify patterns in the data and make predictions or recommendations based on those patterns.

#### TESTING

#### SYSTEM TESTING

Device testing is the degree of implementation, which is aimed toward making sure that the machine works accurately and effectively before the live operation commences. Trying out is the system of executing a program to locate blunders. A good test case has a high chance of finding an undiscovered error. A successful test answers a yet undiscovered error. Trying out is vital to the achievement of the machine. Gadget testing makes a logical assumption that if all elements of the machine are correct, the aim will be successfully carried out. The candidate machine is subject to sort of checks-online response, quantity avenue, healing, and protection and value look at. A sequence of assessments is completed before the device is ready for personal recognition trying out. Any engineered product may be examined in one of the following ways. Understanding the desired function that a product has been designed to form, a check may be performed to illustrate each characteristic is operational. Knowing the internal working of the Product, assessments can be carried out to ensure that "all gears mesh", this is the internal operation of the product performed according to the specification and all inner components have been adequately exercised.

## UNIT TESTING

Unit testing is the checking out of each module and the mixing of the general machine is performed. Unit testing turns into verification efforts on the smallest unit of software program layout inside the module. This is additionally known as 'module testing'. The modules of the device are tested one by one. This checking out is finished at some point in the programming itself. In this testing step, every model is determined to be running satisfactorily about the expected output from the module. There are some validation assessments for the fields. As an example, the validation check is accomplished for verifying the facts given by using the user in which both the layout and validity of the statistics entered are covered. It's miles very clean to locate the error and debug the machine.

#### **INTEGRATION TESTING**

Records can be misplaced throughout an interface, and one module can hurt the other sub-feature, while combined, may not produce the favored predominant characteristic. Included testing is systematic checking out that can be done with sample facts. The included check wants to locate the overall system overall performance. There are two forms of integration to try out, they're:

- 1 Top-down integration testing.
- 2 Bottom-up integration testing.



## WHITE BOX TESTING

White field testing is a check case design technique that makes use of the manipulated shape of the procedural design to pressure instances. With the usage of the white container testing strategies, we derived check cases that guarantee that all independent paths within a module had been exercised at the least as soon as.

• Considering the inner logical arrangement of software programs.

• The check instances exercise certain sets of conditions and loops.

Benefits of this technique

All impartial paths in a module will be exercised at least once.

All logical decisions could be exercised.

All loops at their barriers will be exercised.

Internal records structures could be exercised to hold their validity.

#### **BLACK BOX TESTING**

Black field trying out is carried out to discover wrong or lacking features, interface mistakes, errors in external database access, overall performance errors, and initialization and termination errors.

Benefits of black container checking out

1. The range of looking at cases is reduced to attain reasonable trying out.

2. The take look at cases can display the presence or absence of lessons of mistakes.

In 'practical trying out', is done to validate that a utility conforms to its specs and successfully performs all its required functions. So this testing is also referred to as 'black container testing'. It checks the outside behavior of the device. Right here the engineered product may be tested knowing the required feature that a product has been designed to perform, tests may be performed to demonstrate that every characteristic is completely operational.

## VALIDATION TESTING

After the result of black box testing, the software is completed meeting as a package, interfacing mistakes had been exposed and corrected and the final series of software program validation checks begin validation testing can be defined as many, however, an unmarried definition is that validation succeeds whilst the software capabilities in a way that may be fairly expected by way of the client.

#### **OUTPUT TESTING**

After appearing the validation trying out, the next step is output asking the consumer about the layout required for trying out the proposed machine, because no device will be useful if it does not produce the required output in the precise layout. The output is displayed or generated using the device underneath consideration. Right here the output format is taken into consideration in ways. One is a screen, and the opposite is outlined layout. The output format on the display screen is discovered to be accurate because the format changed into designed within the machine phase in line with the consumer's wishes. For hard reproduction, additional output comes out as the desired necessities with the aid of the person. Subsequently, the output trying out no longer result in any connection within the gadget.

## 7. FLOWCHART

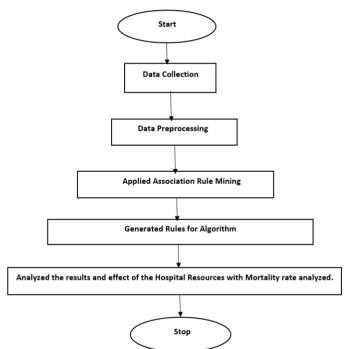


Fig -6: Methodology Flowchart

1. We're working on an actual-time utility; we build a new application that contains data servers (used to store data).

2. Here data from servers is extracted and analyzed. Complete data extracted and analyzed where we remove irrelevant data and retain data required for processing.

3. The relationship between the whole quantity of transactions containing that object (A) with the full range of transactions in the statistics set.



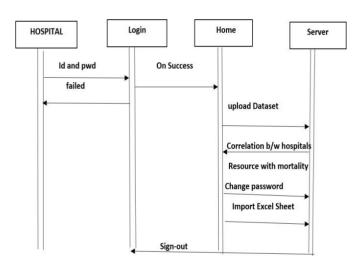
4. Association (or relation) might be the most recognized, most familiar, straightforward statistics technology approach. Right here, we make a simple correlation between two or more items, frequently of an identical type to become aware of styles.

5. learning is a part of data science where we use machine learning algorithms to process data.

Unsupervised Learning.

6. Here device predicts the correlation b/w health facility assets and mortality fees based totally on vintage datasets using apriori or apriori TID algorithms or Eclat algorithm. A Descriptive model is used for obligations that would enjoy the perception won from summarizing data in new and exciting approaches. Patterns generated (showing the relationship b/w accidents and injury types)

7. Final patterns displayed for the users on GUI When users get a login into the application system display outputs on a GUI.





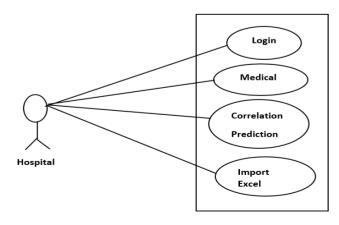


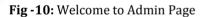
Fig -8: Use Case Diagram for medical institution

## 8. EXPERIMENTAL RESULTS





- MEDICAL	HOME	ADD CITY	ADD HOSPITAL	IMPORT DATA	DATASET	ACCOUNT	SIGNOUT
Welcome Admin!							
Add cities							
Add Hospitals							
Set Inchargers							
Set Id and Password							
Update Password							
		>	J	he			



Ho	ospital								
City		- Select -							
Clo									
	ospital		_						
Pas	issword								
Add	idress								
Cor	IntactNo								
		-							
Em	nalid	Add							
Em			Password	ContactNo	EditDel	lata			
Em /ie	ew Hos	pitals	Password 123	ContactNo 998555555	Edil Del	lota			
Em /ie	ew Hos	pitals	1000222007			lato			
Em /ie	ew Hos ecry Mysuru Mysuru Mysuru	pitals a Government Dispensary Government sub centre	123 123 123		/ X / X				
Em /ie	ew Hos o <mark>city</mark> Mysuru Mysuru Mysuru Mysuru	coo covernment Sopensary Covernment sub centre Hospitol Ayush	123 123 123 123	9986565652					
Em	ew Hos ecry Mysuru Mysuru Mysuru	pitals a Government Dispensary Government sub centre	123 123 123	9986565652	/ X / X				



## Fig -12: Hospitals Details

- MEDICAL			HOME	DATASET	APRIORI	APRIORI TID	ACCOUNT	SIGNOUT
Pattern Prediction (Apriori)!								
Hospital Resources Vs Mo	ortal	ity Rates!!!						
Rule X	<b>.</b> ,	Rule Y	Confidence					
Beds Medium Cardiologist High Nurses Medium	->	MortalityRate High	50.00%					
Beds, Medium ICU, Medium Surgeon, High	->	MortalityRate_High	5455%					
Beds, Medium Neurologist, High Orthopedics, Medium	->	MortalityRate_High	50.00%					
Beds, Medium Neurologist, High Physician, Medium	a.	MortalityRate_High	55.00%					
Beds_Medium Orthopedics_Medium Physician_Medium	->	MortalityRate_High	55.81%					
Beds_Medium.Physician_Medium.Surgeon_High	->	MortalityRate_High	52.38%					
Cardiologist, High Gynecologist, High	0	MortalityRate_High	50.00%					
Cardiologist_High Nurses_Medium	->	MortalityRate_High	5397%					
Cardiologist_High Orthopedics_Medium	->	MortalityRate_High	50.91%					
Cardiologist, High Physician, Medium	-2	MortalityRate_High	5455%					
Gynecologist, High Neurologist, Medium	2	MortalityRate_High	5116%					
Gynecologist_High.Nurses_Medium	->	MortalityRate_High	50.00%					
ICU_Medium.Orthopedics_High	->	MortalityRate_High	51.02%					
	-5	MortalityRate_High	5435%					
Neurologist_High:Physician_Medium Neurologist_High:Surgeon_Medium								

Fig -13: Pattern Prediction for Hospital Resources Vs Mortality Rate

# 9. CONCLUSIONS

Identifying vital health center sources that are trusted deaths is a tough task inside the modern-day scientific quarter. As mortality rates increase consecutively every vear all over, stealth service is the ai and ml implementation using tensor flow the capabilities of the system needed for an immersive gaming experience are considerably reduced. A most important challenge is to lessen the mortality fees. It is a challenging issue for the Ministry of Public Health to provide medical knowledge and modern technology for reducing the mortality of the population. The proposed device finds the health facility resources which might be depending on mortality charges. We use information technological know-how algorithms to discover health facility assets and also devices to identify maximum essential health center aid that is associated with loss of life fee. The system is useful to the medical sector, so that death rates may decrease.

## **10 REFERENCES**

- [1] Method and planning division of the permanent Secretary workplace of the Permanent Secretary. "Public health statistics".
- [2] Bureau of the Budget. "Policy and direction." (2018).
- [3] Office of the Permanent Secretary, Ministry of Public Fitness Ministry of Public Health. Guidelines for allocation and operation recommendations of the principal sports consistent with the prescribed signs." (2017).`
- [4] Tan, Pang-Ning, and Vipin Kumar. "Bankruptcy 6Affiliation evaluation: number one standards and algorithms." creation to facts Mining. Addison-Wesley. ISBN 321321367 (2005).
- [5] Dino Aviano, Budi LaksonoPutro, Eddy PrasetyoNugroho, Herbert Siregar"Behavioral monitoring evaluation on gaining knowledge of control gadget with Apriori affiliation regulations algorithm." (2017). 3rd international conference on technological know-how in the information era.
- [6] Peerasak Pianprasit, Parinya Seesai, and Sunisa Rimcharoen. "Association Rule Mining for Reading Placement Take a Look at of pc generation college students." (2017)." Second worldwide convention on statistics era (INCIT).
- [7] Wang, Shunmin"They have a look at of Association Rule Mining era in health center data system evaluation." intelligent Human- device Systems and Cybernetics (IHMSC), 2013 fifth worldwide convention on. Vol. 2. IEEE, 2013.
- [8] Ivanesy, R., SándorJuhász, and FerencKovács. " "Overall performance prediction for affiliation rule mining algorithms." Computational Cybernetics, 2004. ICCC 2004. 2nd IEEE international conference on. IEEE, 2004. 2018 fifth international conference on commercial enterprise and commercial studies (ICBIR), Bangkok, Thailand 56.