

REVOLUTIONIZING FUEL DISPENSING: IMPLEMENTING FLOW METERS IN VEHICLES TO PREVENT PETROL PUMP FRAUD

Gopal Kumar Choudhary¹, Baisali Mallick²

¹University Institute of Technology, Chandigarh University, Mohali, Punjab, 140413, India ²Department of Quality Control, Swiss Pac Pvt. Ltd., Vadodara, Gujarat, 391440, India

Abstract- Petrol pump owners occasionally tamper with fuel dispensing machines, leading to inaccuracies in the quantity of fuel dispensed and impacting consumers' economic interests. To address this issue, we propose a system that ensures accurate measurement of incoming fuel and enhances user awareness of the dispensed quantity. This system utilizes flow sensors to measure fuel flow rates, an LCD display to visually indicate the dispensed quantity, and a speaker to audibly announce the displayed fuel quantity. Controlled by a Raspberry Pi powered by a battery, the system provides real-time feedback to users, increasing transparency and confidence in refuelling transactions. By integrating affordable and accessible components, such as a Raspberry Pi, the proposed system offers a cost-effective solution that can be easily implemented at petrol pumps. Ultimately, this system aims to mitigate the impact of fuel measurement inaccuracies caused by tampering, safeguarding consumers' interests and promoting fair and transparent transactions in the fuel industry.

Key Words: Fuel Measurement, Fuel fraud, Flow sensor, Raspberry Pi, Tampering, Transparency, Petrol pump, Fraud detection

1. INTRODUCTION

Petrol pump owners occasionally engage in unethical practices by tampering with fuel dispensing machines, leading to discrepancies in the quantity of fuel dispensed to consumers. These manipulations, often achieved through software modifications within the machines, result in inaccuracies between the displayed value and the actual amount of fuel dispensed. Such discrepancies can have significant economic implications for consumers, as even slight variations in fuel measurements can result in financial losses over time[1].

To combat this issue and ensure fair and transparent transactions at petrol pumps, we propose the development of a comprehensive system that guarantees the accurate measurement of incoming fuel and enhances user awareness of the dispensed quantity. This system will integrate various components, including flow sensors, an LCD display, a speaker, jumper wires, and a Raspberry Pi powered by a battery, to create a robust solution. The core objective of this system is to address the root cause of fuel measurement inaccuracies caused by tampering while providing consumers with real-time feedback on the quantity of fuel they are receiving. By leveraging technological advancements, such as flow sensors capable of accurately measuring fuel flow rates, and utilizing a Raspberry Pi as the central processing unit, we aim to create a reliable and cost-effective solution that can be easily implemented at petrol pumps.

Through the integration of an LCD display, users will have access to visual feedback, allowing them to monitor the dispensed quantity in real-time. Additionally, the inclusion of a speaker will provide audible announcements of the displayed fuel quantity, further enhancing user awareness and confidence during refueling transactions.

Overall, this system represents a proactive approach to addressing the challenges posed by petrol pump tampering, promoting fairness, transparency, and consumer trust within the fuel industry. In the following sections, we will delve into the technical specifications and implementation details of each component, outlining the system's functionality and potential benefits for consumers and petrol pump operators alike.

1.1. Timeline of the reported problem

The timeline of the reported problem of petrol pump fraud spans several decades, reflecting the evolution of fraudulent practices and the response of the industry and regulatory authorities. While specific dates and events may vary, the following general timeline outlines key developments:

- 1960s-1980s: The initial cases of petrol pump fraud involved manual tampering with mechanical meters. Unscrupulous individuals manipulated mechanical parts to dispense less fuel than indicated, leading to financial losses for consumers.
- 190s-2000s: With the advent of electronic fuel dispensers, fraud tactics evolved. Hackers exploited vulnerabilities in electronic systems to alter measurements and deceive customers, showcasing the shift towards technologically driven fraud.

- 2000-2010s: The 2010s witnessed a surge in software-based manipulation of fuel dispensing machines. Fraudsters employed advanced techniques, such as installing malware or custom software, to modify measurements remotely. This marked a new level of sophistication in fuel pump fraud.
- Present and Future: Technology-Driven Solutions: The present era sees the rise of innovative solutions, such as the proposed integration of flow meters in vehicles. This approach aims to prevent fraud by directly measuring fuel at the source and bypassing external measurement systems.

Table 1: Timeline of Reported Problems and FraudTechniques

Decade/Period	Key Problems and Fraud Techniques
1960s-1980s	 Manual tampering with mechanical meters. Manipulation of mechanical parts to dispense less fuel than indicated. Resulting in financial losses for consumers.
1980s-2000s	 Transition to electronic fuel dispensers. Hacking of electronic systems to alter measurements and deceive customers.
2000- 2010s	 Surge in software-based manipulation of fuel dispensing machines. Installation of malware or custom software to modify measurements remotely. Increased sophistication in fraudulent practices.
Recent Years	 Reports of fuel measurement inaccuracies and financial losses continue to rise. Widespread use of software manipulation techniques. Challenges in ensuring accurate fuel measurements.
Present and Future	✓ Development of technology- driven solutions, such as the integration of flow meters in vehicles

The evolving timeline of petrol pump fraud underscores the need for adaptive and technology-driven countermeasures. The proposed solution to implement flow meters in vehicles represents a significant step towards ensuring accurate fuel measurements and combating fraudulent practices in the fuel dispensing process.

2. LITERATURE REVIEW

The accurate measurement of fuel dispensed at petrol pumps is crucial for ensuring fairness and transparency in refueling transactions. However, the prevalence of tampering and fraudulent practices among petrol pump operators has led to widespread concerns regarding the reliability of fuel measurement systems. In this section, we review existing literature and research related to fuel measurement accuracy and solutions proposed to mitigate inaccuracies in petrol pump transactions.

Several approaches have been proposed to address the issue of inaccurate fuel measurement at petrol pumps. Traditional methods, such as manual inspection and calibration by regulatory authorities, have been widely employed but are often resource-intensive and prone to human error. More recently, technological solutions involving the use of flow sensors, electronic monitoring systems, and automated calibration procedures have emerged as promising alternatives[2].

Addressing the problem of inaccurate fuel measurement at petrol pumps have evolved to incorporate advanced technologies aimed at enhancing transparency and accountability in refueling transactions. One such solution involves the integration of flow sensors with electronic monitoring systems, which accurately measure the incoming fuel flow and display the quantity on-screen in real-time. However, to further enhance transparency, particularly for commercial vehicles, additional features such as GSM (Global System for Mobile Communications) and GPS (Global Positioning System) modules have been integrated into the system.

The integration of GSM and GPS modules allows for seamless communication and real-time tracking of fuel transactions for commercial vehicles. Once the fuel quantity is measured by the flow sensors and displayed on the screen, the GSM module enables the system to send a message containing the total incoming fuel quantity along with the live location of the petrol pump to a designated mobile number. This message provides commercial vehicle operators with immediate confirmation of the fuel transaction and ensures transparency in the refueling process[3].

By incorporating GSM and GPS modules into the existing flow sensor-based fuel measurement system, petrol pump operators can enhance accountability and mitigate the risk of fraudulent activities. Commercial vehicle operators benefit from real-time notifications of fuel transactions, enabling them to monitor and verify refueling activities remotely. Overall, this integrated solution not only improves the accuracy of fuel measurement but also fosters trust and confidence among consumers and stakeholders in the fuel industry.

3. METHODOLOGY

Working Principle of the Proposed System:

• Flow Measurement:

The system starts by measuring the flow of fuel using flow sensors installed in the fuel dispensing system. These flow sensors accurately monitor the rate at which fuel passes through the system.

• Data Acquisition:

The flow sensor data is acquired by the Raspberry Pi, which serves as the central processing unit of the system. The Raspberry Pi continuously collects and processes the flow sensor readings.

• Quantity Calculation:

Based on the flow sensor data, the Raspberry Pi calculates the quantity of fuel dispensed in real-time. It uses algorithms to convert the flow rate measurements into volume measurements, taking into account factors such as density and temperature variations.

• Display Output:

The calculated fuel quantity is then displayed on the LCD display in a clear and visible format. The LCD display provides users with real-time feedback on the amount of fuel they are receiving during the refueling process.

• Auditory Feedback:

Simultaneously, the Raspberry Pi triggers the speaker to provide auditory feedback to the user. The speaker announces the displayed fuel quantity audibly, ensuring that users are aware of the dispensed quantity even without actively monitoring the LCD display.

Continuous Monitoring:

Throughout the refueling process, the system continuously monitors the flow of fuel and updates the displayed quantity accordingly. This ensures that users have accurate and up-to-date information about the amount of fuel they have received.

• User Interaction:

Users can interact with the system by observing the LCD display and listening to the auditory announcements. They can verify the dispensed quantity and raise any concerns if discrepancies are observed.

• Transparency and Trust:

By providing accurate and transparent measurement of fuel quantity, the system aims to foster trust between consumers and petrol pump operators. It promotes fairness and integrity in refueling transactions, ultimately benefiting all stakeholders involved.

4. SYSTEM ARCHITECTURE

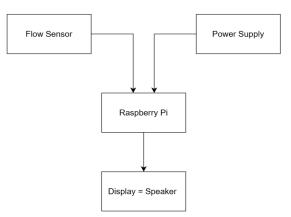


Figure 1: Flow Chart

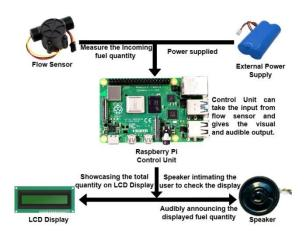


Figure 2: Graphical Abstract

5. HARDWARE SPECIFICATION

The project utilizes the following hardware components for its implementation:

• Raspberry Pi

The Raspberry Pi serves as the central processing unit in our proposed invention for ensuring accurate fuel measurement at petrol pumps. It processes data from flow sensors, calculating the quantity of fuel dispensed in real-time. The Raspberry Pi controls the LCD display, updating it continuously to provide users with visible feedback on the dispensed quantity. Additionally, it triggers the speaker to provide auditory announcements of the displayed fuel quantity, enhancing user awareness.



Managing system operations, including power management and error handling, the Raspberry Pi ensures efficient and reliable performance. Its flexibility allows for customization and expansion, supporting future upgrades and enhancements. Overall, the Raspberry Pi plays a crucial role in coordinating the system's components to promote transparency and trust in refueling transactions[4].



Figure 3: Raspberry Pi

• Flow Sensor

A flow sensor is a critical component used to measure the rate of flow and total quantity of a fluid passing through it in a system or pipeline. By continuously monitoring the flow rate and total volume, flow sensors enable precise control of fluid flow, ensuring efficiency, safety, and accuracy in numerous applications. Whether it is for fuel dispensing, water management, HVAC systems, medical equipment, or industrial processes, flow sensors provide vital information for optimizing processes, conserving resources, and enhancing overall system performance[5].

The use of flow sensor in the proposed system to achieve precise measurement of incoming fuel. Flow sensor will provide accurate and real-time data on the flow of fluids, ensuring that customers receive accurate and trustworthy fuel measurements.



Figure 4: Flow Sensor

• LCD Display

The LCD 16x2 (Liquid Crystal Display) is a widely used display technology that has become an integral part of various electronic devices. LCD displays consist of multiple layers, including a backlight, polarizers, glass substrates, and liquid crystals. They offer several advantages, including low power consumption, compact size, and the ability to display text, numbers, symbols, and graphics with clarity and precision[6].

The LCD display is an essential component of the proposed system for preventing petrol pump fraud.

It is utilized to showcase the fuel quantity on a screen, providing users with a clear visual representation of the amount dispensed. The LCD display ensures transparency and allows consumers to verify the accuracy of fuel measurements.




Figure 5: LCD 16x2

• Speaker

The speaker is a critical component used to produce audible sound in various electronic devices and systems. It converts electrical signals into sound waves, allowing for audio output and communication with users[7].

The speaker is an essential part of the proposed system for preventing petrol pump fraud. It is used to audibly announce the displayed value of the fuel quantity. By providing auditory feedback, the speaker enhances the transparency and user experience of the system, ensuring that consumers can easily and accurately perceive the information being presented. It helps to provide an additional layer of assurance to the fuel dispensing process.



Figure 6: Speaker

• Jumper Wires

Jumper wires serve as integral components facilitating the interconnection of various system elements. These wires typically consist of insulated copper strands, often with male or female connectors at each end, allowing for easy insertion and removal. Their versatility lies in their ability to facilitate temporary or permanent connections between different points on a circuit, enabling the creation of complex electronic systems without the need for soldering[8].

It plays a pivotal role in establishing electrical pathways between critical components such as flow sensors, the Raspberry Pi, LCD display, speaker, and power source. By employing jumper wires, we achieve a flexible and modular system architecture, allowing for swift assembly, disassembly, and reconfiguration as needed during prototyping, testing, and deployment phases.




Figure 7: Jumper wires

6. CONCLUSION

In conclusion, our proposed invention offers a comprehensive solution to address the issue of inaccurate fuel measurement at petrol pumps, stemming from tampering and fraudulent practices. By leveraging innovative technology and robust system design, we have devised a solution that ensures transparency, accuracy, and reliability in refueling transactions. Through the integration of flow sensors, a Raspberry Pi, LCD display, speaker, and other components, our invention provides real-time feedback to users, empowering them to make informed decisions about their fuel purchases.

The implementation of our solution not only enhances consumer confidence and trust in the fuel industry but also promotes fairness and integrity in business practices. By mitigating the impact of fuel measurement inaccuracies caused by tampering, our invention safeguards consumers' economic interests and promotes a level playing field for all stakeholders involved. Furthermore, the scalability and adaptability of our solution allow for potential expansion and integration with existing petrol pump infrastructure, ensuring widespread adoption and long-term sustainability.

In summary, our proposed invention represents a significant step forward in ensuring fairness, transparency, and accountability in refueling transactions. By addressing the root causes of fuel measurement inaccuracies, we contribute to a more equitable and efficient fuel distribution system, benefitting consumers, petrol pump operators, and the fuel industry as a whole. With continued innovation and collaboration, we can build upon our invention to further enhance the integrity and reliability of fuel dispensing processes, ultimately fostering trust and confidence among consumers worldwide.

REFERENCE

- [1] "Five ways petrol pumps can cheat you and how to be careful - Times of India." Accessed: Feb. 28, 2024. [Online]. Available: https://timesofindia.indiatimes.com/auto/advice -centre/five-ways-petrol-pumps-can-cheat-youand-how-to-becareful/articleshow/99122422.cms
- [2] "Volumetric Fuel (Petrol) Flow Meter: An Innovation," *Medicon Agriculture & Environmental Sciences*, Nov. 2022, doi: 10.55162/MCAES.03.072.
- [3] A. Pawar, A. Mulla, V. Phalle, N. Patil, P. Patil, and S. Yakub Inamdar, "This work is licensed under a Creative Commons Attribution 4.0 International License Smart Fuel Meter with Detection of Frauds by SMS," *International Advanced Research Journal in Science, Engineering and Technology*, vol. 7, no. 9, 2020, doi: 10.17148/IARJSET.2020.7912.
- [4] "What is a Raspberry Pi? | Opensource.com." Accessed: Feb. 28, 2024. [Online]. Available: https://opensource.com/resources/raspberry-pi
- [5] "Flow Sensor an overview | ScienceDirect Topics." Accessed: Feb. 28, 2024. [Online]. Available: https://www.sciencedirect.com/topics/engineeri ng/flow-sensor
- [6] "LCD Construction, Working, Types and Its Applications." Accessed: Feb. 28, 2024. [Online]. Available: https://www.elprocus.com/everwondered-lcd-works/
- [7] "What is a Speaker javatpoint." Accessed: Feb. 28, 2024. [Online]. Available: https://www.javatpoint.com/what-is-a-speaker



[8] "What is a Jumper Wire?" Accessed: Feb. 28, 2024. [Online]. Available: https://blog.sparkfuneducation.com/what-isjumper-wire

BIOGRAPHIES



I'm Gopal Kumar Choudhary, hailing from Samastipur, Bihar. Currently, I'm at Chandigarh University, delving into Mechanical Engineering. Previously, I conquered a Diploma in Plastics Mould Technology at CIPET-Guwahati. Along the way, I've earned patents and published research papers, marking my journey of innovation and academic excellence.



I am Baisali Mallick, hailing from Guwahati, Assam. Currently, I work as a Lab Technician at Swiss Pac Pvt. Ltd. in Vadodara, Gujarat. Previously, I completed a Diploma in Plastics Mould Technology at CIPET-Guwahati. Along the way, I have participated in NCC and various painting competitions.