

## **Exploring Image Processing with Python**

### Sunit Jana<sup>1</sup>, Rakhi Biswas<sup>2</sup>, Tanmoy Das<sup>3</sup>, Koushik Pal<sup>4</sup>, Avali Banerjee(Ghosh)<sup>5</sup>, Anurima Majumdar<sup>6</sup>

Department of Electronics& Communication Engineering, Guru Nanak Institute of Technology, Kolkata, India\_\_\_\_\_\_\*\*\*\_\_\_\_\_\_\*\*\*

**Abstract** - - As artificial intelligence (AI) develops quickly, Python has become the de facto fully object-oriented programming language. Python's simplicity, language variety, and vast library ecosystem make it a valuable tool for image processing . This research study examines Python's role in image processing in detail, outlining its benefits, drawbacks, and developments. It is widely used in machine learning, computer vision, natural language processing and many other fields. On the other hand, Python has significantly changed the image processing field in recent years. In this paper, mainly analyse Python's contribution to the democratization of image processing, highlighting its capabilities, active community, accessibility, python image processing library, computer vision fundamentals and inclusivity for a wide range of skill levels that will be worth for image processing and computer vision research. This paper clearly recognizes Python's limitations, future prospects, and possible obstacles in the ever-changing field of image processing.

*Key Words*: Python, Image Processing, PIL, OpenCV, Scikit-image, SimpleITK, NumPy etc.

#### **1.INTRODUCTION**

Python is an dynamic, interpreted, high level, object-oriented programming language which developed by Guido Van Rossum in 1991. It supports multiple paradigms, includes functional programming and procedural style. Python is easier to learn compared as other programming language such as C, C++ and Java. Its language has few lines code , no initialization of datatype. The python programming language is often termed as "Batteries included" language due to its various and extensive library. Today, image processing in python is a rapidly growing technology field used in different industries, computer vision, medical imaging etc and also shines for data science and machine learning. Learning the python techniques and tools, image processing performed very efficiently and effectively.

#### 1.1 Image Processing :

Image Processing is the enhancement of images using mathematical operations for which the input is an image, like a photograph or video frame and the output of image processing may be parameters related to the image. Usually Image Processing including treating Image as two dimensional or more dimensional signal or a rectangular grid of pixels with definite width and height. Pixel is the unit of information present in image so quality of image depends on pixel values.

Image Processing involved following three steps:

- Importing the image
- Analysing and manipulating image
- Output is a altered image

Processing algorithm includes:

- Edge detection
- Classification
- Feature detection and matching
- Segmentation




Fig-1:Edge Detection







Classification Cat

Classification, Localization Cat

Object Detection

Fig-2: Classification

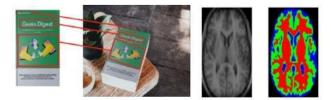


Fig-3:Feature detection and matching Fig-4:Segmentation



#### **1.2 Image Processing Libraries :**

The world is full of data. Python has various libraries for various purpose like image processing, scientific and numeric computing. Overall, to improve quality of images and extracting information from image, image processing library are used. With the use of deep learning and computer vision algorithms today's world is altering too first. Here we use some libraries to get data from image and analyse it.

#### A. PIL :

PIL or Pillow, Python Imaging Library, developed in 1995, is a core libraries for image opening, manipulating and saving various image formats in python. Various image processing tasks provided by PIL library such as image inversion, open, show, cropping, rotating, writing text on image, brightness, intensity, image filtering like blurring, smoothing and many more. Python imaging library supports some fill formats like jpeg, png, bmp, tiff etc.

#### Listing1. Rotating the image from PIL

from PIL import Image,ImageFilter
img = Image.open("Image.jpg")

img.rotate(45).show("Image.jpg")



Fig-5:Rotate image

# Listing2. Convert the image in grayscale format from

PIL from PIL import Image,ImageFilter

img = Image.open("Image.jpg")

img.convert('L').show("Image.jpg")



Fig-6: Grayscale image

#### **B.NumPy**

NumPy is a set for systema c computation through python. It performs simple operations like flipping image, analysing the image. NumPy library provides multidimensional matrix procedure including shape manipulation, Fourier transform and many more.

#### C.OpenCV

OpenCV stands for Open source computer vision library is an computer vision and deep learning library. It makes easy for business and modify the code. This library is used for image processing such as color conversion, image rota ng, edge detection, identify objects, detect and recognise faces, follow eye movements, search for stereo machines, 3D models of object and also in companies, research groups and governmental bodies. OpenCV has more than 47 thousand user community. It is designed for developing open infrastructures. Most of videos and images jobs can be easily done by OpenCV library. This library is one of best in terms of execution speed.

#### Listing3. Converting image in grayscale from OpenCV

import cv2 img=cv2.imread("flower.jpg") gray\_img=cv2\_cvtColor(image,cv2.COLOR\_BGR2GRAY) cv2.imshow("grayscale image",gray\_img)



Fig-7: Convert original image to grayscale image

#### D. Scikit-image

Scikit-image also known as Skimage is a collection algorithms for image processing and computer vision. Through Scikit-image we can use rotate, morphological function and rescale on image. To implement edge detection gaussian smoothing, segmentation, geometry and threshold function it is best library. This library is built on NumPy , Matplotlib etc. Listing4. Image tinting from Scikit-image

from skimage import data, io, color
grayscale\_img = data.camera()
img = color.gray2rgb(grayscale\_image)
red\_mul plier = [1, 0, 0]

yellow\_mul plier = [1, 1, 0]

io.imshow(yellow\_mul plier \* image)
io.show()

io.imshow(red\_mul plier \* image)

io.show()



Fig-8: Image tinted

#### E.SimpleITK

SimpleITK is most widely used libraries in medical image processing. ITK stands for Insight Segmentation and registration toolkit. It is image analysis toolkit that provides general filtering, registration and image segmentation operations. The reason of medical use is due to its hight ability to purify the images means a lot in medical field such as blood clot. It also supports two-three-four dimensional operations. Hence, there are some other libraries are present for image processing, computer vision and deep learning such as Mahatos, TensorFlow, SciPy, Keras and so on.

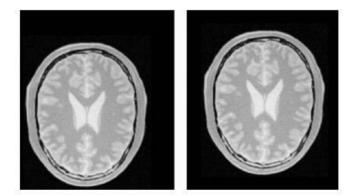


Fig-9: SimpleITK image

#### 2.ADVANTAGES:

Extensive Ecosystem: Python boasts a rich ecosystem of image processing libraries like OpenCV, scikit-image, Pillow, SimpleITK, and more, offering a vast range of tools for various tasks. Versatility: Python's adaptability enables it to handle diverse domains, from medical imaging and remote sensing to robotics and self-driving cars. Cross-Platform Compatibility: Python's code runs consistently across Windows, macOS, Linux, and more, ensuring easy deployment and collaboration. Integra on with Machine Learning: Python is deeply integrated with popular ML frameworks like TensorFlow, PyTorch, and scikit-learn, fostering seamless integra on of ML with image processing. Community and Resources: Python has a large, active community, providing abundant support, tutorials, and code examples.

#### 3. FUTURE TRENDS AND PROSPECTS:

Rise of Deep Learning: The increasing adoption of deep learning techniques like convolutional neural networks (CNNs) for image classification, object detection, segmentation, and more will solidify Python's dominance as the go-to language. Cloud-Based Image Processing: With the growing shift towards cloud computing, Python's ability to leverage cloud-based resources for large-scale image processing workloads will be a major advantage. Edge Compu ng: Python's suitability for resource-constrained environments will make it crucial for edge computing scenarios, where image processing tasks are performed on devices closer to data sources. Real-Time Applications: Python's efficiency and low latency will be essential for realme image processing applications like autonomous vehicles, medical image analysis, and augmented reality. Explainable AI and Human-in-the-Loop Systems: As the need for transparency and interpretability in image processing algorithms grows, Python's tools for explainable AI and human-in-the-loop systems will be invaluable.

#### 4. CONTINUOUS INNOVATION AND GROWTH:

Emerging advancements in areas like quantum computing, neuromorphic computing, and holographic computing could lead to the development of specialized Python libraries or frameworks for image processing, further solidifying its position. The ongoing evolution of Python itself, with features like type hints and performance improvements, will make it even more appealing for image processing tasks.



#### 5. CONCLUSION :

Python boasts a rich ecosystem of image processing libraries like OpenCV, Pillow, scikit-image, and more. These libraries offer extensive functional es for image manipulation, analysis, and computer vision tasks, saving developers from reinventing the wheel. Python code runs seamlessly across different opera ng systems, making it ideal for collaborative projects and deployable applications on various platforms. Python's dynamic nature allows for easy integra on with other scientific and data analysis tools like NumPy, SciPy, and pandas. This enables smooth handling of data pre- processing, post-processing, and algorithm development within a single environment. Python enjoys a massive and supportive community of developers, researchers, and enthusiasts. This translates to readily available online resources, tutorials, forums, and libraries, making problem- solving and knowledge sharing efficient. The future of Python in image processing is bright. With advancements in deep learning and artificial intelligence, Python will likely play a central role in developing intelligent systems capable of image recognition, object detection, segmentation, and more complex tasks. For computationally intensive tasks specialized languages like C++ might offer be er performance. Large-scale image processing might require careful memory management within Python. Overall, Python's unique combination of accessibility, powerful libraries, and community support makes it the language of choice for various image processing applications, from basic editing to cu ng-edge research. Its future in this domain remains promising as it continues to evolve and adapt to the ever-changing demands of the field ...

#### REFERENCES

[1] Xu, M. (2018) Application of Python in Function DrawingRead and Write Periodic, Vol. 15 No. 01,22-23.

[2] Li, G. J. (2016) A new method of digital image processing Journal of Anshan Normal University, 69-73

[3] Li, J. etc. (2014)Fast rendering method of function image in Python Software development.6970.

[4] Han, X, D, etc. (2018) Application of Python in Image Processing. Beijing Surveying and Mapping, 89-91.