COMPARATIVE STUDY ON QUALITY OF BACTERIAL CONCRETE WITH NORMAL CONCRETE

Santhosh K¹, Naveen Kumar N², Sahana M Kakubal³, Iranna M Mudur⁴, Prakash R⁵

¹Assistant Professor, Department of Civil Engineering, Alva's Institute of Engineering & Technology,

Moodbidri, India

^{2,3,4,5} Under graduate students, Department of Civil Engineering, Alva's Institute of Engineering & Technology, Moodbidri, India

Abstract — In recent years, there is increasing interest in the phenomenon of mechanical property recovery in concrete construction using self-healing concrete. The study was motivated by the need to find a solution for the problem of cracking approaching the concept of selfhealing concrete. The study was carried out on a bacteria based self-healing concrete using Bacillus Subtilis bacteria .An investigation on the strength assessment of the bacteria-based self-healing concrete by finding out the optimum amount of bacterial content to be added to obtain maximum strength. Bacterially induced calcium carbonate precipitation has been proposed as an alternative and environmental friendly crack repair technique. It is found that microbial mineral precipitation as a result from metabolic activities of favorable bacteria in concrete improved the overall behavior of concrete. It is expected that further development of this techniques will result in a more durable, sustainable and crack free concrete that can be used effectively for constructions in wet atmospheres where corrosion of reinforcement affects the durability, permeability and strength of concrete. Therefore, it is decided to carry out an investigation of determining optimum dosages of bacterial solution required for concrete by forming various concrete cube and Cylinder samples having variations of bacterial solution 20 ml, 30 ml,40 ml and 50 ml. Further these various samples are tested under various laboratory methods. Slump cone test, compressive strength testing, ultrasonic pulse velocity test, and scanning electron microscopes thereby an optimum dosage required is computed. Bacterial concrete is found to be superior as compare to that of conventional concrete in all the aspects of durability. Among the different specimen incorporated it shows that bacterial concrete containing 40ml solution is the optimum dosage required, after which the strength found to be stable or decreased.

Keywords: Bacillus Subtilis¹, Mechanical Strength², UPV³, SEM⁴.

I. INTRODUCTION

Concrete is a major material used in the construction field, from the foundation of buildings to the structures of bridges and dams. Several construction techniques without incorporating concrete have been developed but concrete still continues to be the most important building material for infrastructure. The major shortcoming of concrete is that it tends to crack when subjected to tension. Tiny cracks formed on the surface of the concrete make the whole structure vulnerable due to seepage of water into the concrete, promoting corrosion of the steel reinforcement, thus reducing the life span of the structure.

Self-healing concrete is a solution to this problem of durability of concrete structures and has also received increasing attention as a smart material with interesting potential applications in civil infrastructure. Self-healing materials used in such type of concrete have the ability to heal the damage inflicted on the concrete partially or completely, there by restoring the original functionality of the structure. Self-healing system can achieve a tremendous cost reduction in terms of health monitoring, damage detection and maintenance of concrete structures, assuring a safe service life of the structure.

Self-healing concrete is a product which biologically produces limestone by which cracks on the surface of concrete surface heal. Selected types of the bacteria genus Bacillus, along with calcium-based nutrient known as calcium lactate. The self-healing agents can lie dormant within the concrete for up to two hundred years. When a concrete structure damages and water starts to penetrate in the cracks present in it the bacteria starts to feed on the calcium lactate consuming oxygen and converts the soluble calcium lactate into insoluble limestone. Hence the durability of steel in construction becomes higher.

Bacterial concrete refers to a new generation concrete in which selective cementation by microbiologically induced CaCO3 precipitation has been introduced for remediation of micro-cracks. A technique was proposed in remediating cracks and fissures in concrete by microbiologically inducing calcite precipitation. Microbes like Bacillus, can induce the precipitates of calcite. It can increase the durability performance of IRIET VOLUME: 06 ISSUE: 04 | APR 2019 WWW.IRJET.NET

concrete with increase in the concentration of bacteria Concrete has a large load bearing capacity for compression load, but the material is weak in tension.

Because of this steel reinforcement is provided and the steel bars take over the load when the concrete cracks in tension. However, the cracks in the concrete pose a problem .Due to reasons like freeze-thaw reactions, shrinkage, low tensile strength of concrete etc, cracks occur during the process of concrete hardening and this ultimately leads to weakening of the buildings. If water droplets enter into the concrete structure, due to lack of permeability then it can damage the steel reinforcement present in the concrete member.

II. REVIEW OF PREVIOUS WORK

After researching and studying the previous literatures of various authors it is found that various works has been conducted in regarding with comparison between conventional and bacterial concrete. Also some literature express the maximum width of cracks healed by the bacterial concrete, some of them highlighted the effect on bacterial concrete in various environmental conditions. But no literature so far indicates the optimum dosage value of bacterial solution required after the insertion in concrete, therefore it needs to be addressed.

III. MATERIALS USED

A. Cement

The OPC 43 grade which is used in the study conforming to IS12269:1987.

B. Coarse Aggregate

Coarse aggregate crushed granite of size 20 mm 12 mm used as coarse aggregate. The sieve analysis of coarse aggregates confirms to the specifications of IS 383:1970 for graded aggregate and specific gravity 2.70, Water Absorption 1.70%, Fineness modulus 2.97, and Impact value 12.67%.

C. Fine Aggregate

M - Sand is used as a fine aggregate conforming to the requirements of IS: 383 – 1970. The M-Sand is artificially manufactured sand, consisting of particles of different sizes proportioned to suite the requirement of Fine Aggregates to be used in structural concrete. The M - Sand used in the mix has a specific gravity of 2.37, Water absorption of 8.5%, Loose Bulk Density of 1667kg/m3 and Roded Bulk Density of 1860kg/m³, Sieve analysis (Fineness modulus) 2.72.

D. Water

The potable water available in the laboratory, satisfying the requirement of IS 456-2000 is used for mixing the HPC and also curing all the concrete specimens, PH of water used is almost neutral (7).

E. Bacteria

Bacillus Subtilis is a Surface cultured bacterium collected from Anand Agro Care, Nasik, Maharashtra. We have selected Bacillus Subtilis, since it produces Calcium Carbonate and due to ease of availability. It is also known as Hay-Bacillus or Grass Bacillus, is a grampositive, Catalane-positive bacterium, found in soil and the gastrointestinal tract of Ruminants and humans.

A member of the genus Bacillus, B. Subtilis is rod-shaped, and can form tough, protective endow-spores, allowing it to tolerate extreme environmental conditions. This bacterium is considered as the best studied Gram-Positive bacterium and a model organism to study bacterial chromosome replication and cell differentiation.

 Table No 1: Biochemical Characteristics Bacillus-Subtilis

Sl. No	Parameters	Details
01	Technology	Surface Culture
02	CFU	2x10 ⁸ cells/ml
03	рН	6.8-7.2
04	Solubility	Water Soluble
05	Shelf Life	1 Year

IV. METHODOLOGY

A. Mix Design

Concrete mix design M_{30} is defined as the appropriate selection and proportioning of constituents to produce a concrete with predefined characteristics in the fresh and hardened states. Mix design was carried out as per IS: 10262-1982 with respect to the design stipulations and data mentioned.

Table No 2: Mix Proportion

Sl. No	Material	Quantity Kg/ m ³	
01	Cement	465	
02	Water	186	
03 Fain Aggregate		642.14	
04	Course Aggregate	1176.39	

Proportion of cement: sand: aggregate = 1:1.5:3



INTERNATIONAL RESEARCH JOURNAL OF ENGINEERING AND TECHNOLOGY (IRJET)

IET VOLUME: 06 ISSUE: 04 | APR 2019

WWW.IRJET.NET

Materials	Mix1	Mix2	Mix3	Mix4	Mix5
Cement (kg/m³)	465	465	465	465	465
Water(ltr)	186	186	186	186	186
F.A (kg/m3)	642.14	642.14	642.14	642.14	642.14
C.A (kg/m3)	1176.3 9	1176.3 9	1176.3 9	1176.3 9	1176.39
Microorga nisms (ml/m ³)	0	20	30	40	50

Table No 3: Material required

B. Mixing of Concrete

The mixing of the ingredients of Bacterial concrete is done by Hand mixing. Hand mixing should be done in a Metallic tray of large size to take one bag of cement.

C. Casting

The cube specimens of 150x150x150 mm are cast for compressive strength test and cylinders of 100mm dia. and 300 mm height are cast for Split Tensile Test. The specimens are de-molded after 24 hours and immersed in water for curing as per the requirements of codes for 7 days and 28 days of results and discussion.

V. RESULTS

A. Slump Cone Test

The slump assessment is carried out for Normal concrete and for Bacterial concrete by varying the concentration of Bacterial solution.

Type of mix	Slump (mm)
Mix 1	68
Mix 2	62
Mix 3	59
Mix 4	57
Mix 5	56

Table N	No 4:	Results	of slump	cone test
IUDICI	10 11	nesures	of stamp	come test

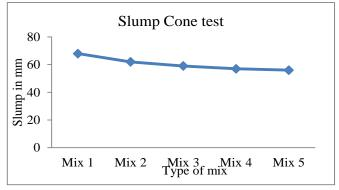


Chart-1: Variation of slump with mixes

B. Compressive stength

The compressive strength of mixes of Concrete specimens is evaluated as per IS516:1959 (reaffirmed in 2004). The results are recorded below.

Table No 5: Re	sults of Compre	ssive Strength
----------------	-----------------	----------------

Type of Mix	7 Days Compressive Strength in Mpa	28 Days Compressive Strength in Mpa
Mix 1	21.67	29.8
Mix 2	22.8	32.2
Mix 3	30.2	39.7
Mix 4	34.6	44.3
Mix 5	34.8	44.7

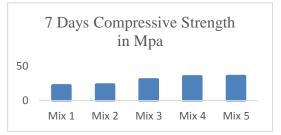


Chart-2: 7 Days Compressive Strength in Mpa

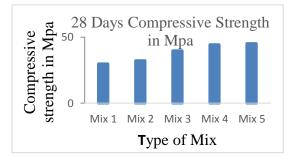


Chart-3: 28 Days Compressive Strength in Mpa

C. Split Tensile Test

Split- tensile strength is indirect way of finding the tensile strength of concrete by subjecting the cylinder to a compressive force. Split tensile test is carried out for WWW.IRJET.NET

Normal concrete and bacterial concrete by varying the concentration of bacterial solution. The results of Split Tensile test at different concentration of bacterial solution are tabulated below.

VOLUME: 06 ISSUE: 04 | APR 2019

IRIET

Table No 6: Results of Split Tensile Test

Type of Mix	28 Days Splitting Tensile Strength in Mpa	
Mix 1	2.16	
Mix 2	2.17	
Mix 3	2.36	
Mix 4	2.52	
Mix 5	2.54	

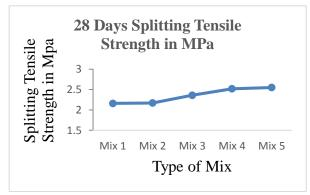


Chart-4: 28 Days Splitting Tensile Strength in Mpa

D. Ultrasonic Pulse Velocity(UPV)

The Dynamic Modulus of Elasticity is assessed using indirect method with the help of Ultrasonic Pulse Velocity (UPV) test. Ultra sonic pulse velocity test was carried out to know the presence of voids in the internal structure of the concrete cubes. The UPV method is a NDT – Non Destructive Test method, which determines the quality of concrete. The UPV test is conducted and the dynamic modulus of elasticity of Normal concrete and Bacterial concrete is calculated using formula as per IS 13311(Part 1) – 1992. Results of UPV test is tabulated below.

Table No 7: Results of UPV Test

Type of Mix	Time(µs)	Velocity (km/s)
Mix 1	33.8	4.432
Mix 2	33.6	4.464
Mix 3	33.2	4.461
Mix 4	30.3	4.950
Mix 5	30.1	4.995

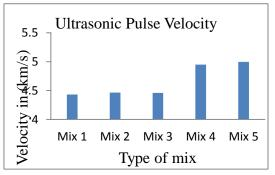


Chart-5: Ultrasonic Pulse velocity in (km/s) *Time in (μs)*

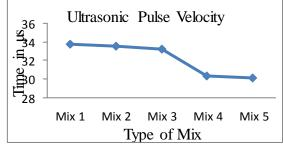


Chart-6: Ultrasonic Pulse velocity in (km/s)

Dynamic modulus of Elasticity

The Dynamic Modulus of Elasticity is an important property of a concrete. The concrete becomes stiffer at higher value of modulus of elasticity. The Dynamic young's modulus of elasticity is computed as per IS 13311 (part 1) 1992. The equation used to calculate dynamic modulus of elasticity using UPV test results and Poisons ratio is 0.22.

 $E_d = \rho * (1-2\mu)(1+\mu)V^2/(1-\mu),$

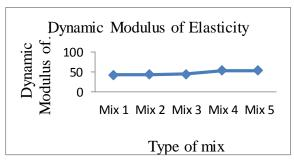
E_d = Dynamic Modulus of Elasticity

 ρ = Density, V = Pulse Velocity in m/ sec.

Table No 8: Dynamic Modulus of Elasticity

Type of Mix	Dynamic Modulus of Elasticity (Gpa)
Mix 1	42.49
Mix 2	43.11
Mix 3	44.16
Mix 4	53.01
Mix 5	53.25

WWW.IRJET.NET



VOLUME: 06 ISSUE: 04 | APR 2019

Chart-7: Dynamic Modulus of Elasticity

E. Water Absorption Test

IRIET

Water absorption has been used as an indicator for assessing the durability of concrete. The results of water absorption test at different concentration of bacterial solution are tabulated below.

Type of mix	Dry weigh(kg)	wet weight(kg)	Water Absorption (%)
Mix 1	8.1	8.46	4.44
Mix 2	8.1	8.43	3.90
Mix 3	8.2	8.482	3.32
Mix 4	8.4	8.662	3.02
Mix 5	8.4	8.662	3.02

Table No 9: Results of Water absorption test

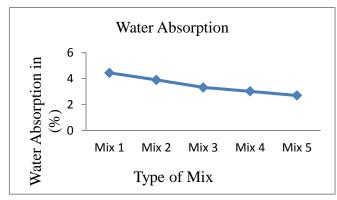


Chart-8: Water Absorption

F. Chloride Attack


Chloride Attack on concrete is one of the important aspects of Durability of concrete. Here the cubes are immersed in 5% of Nacl solution.

G. Sulphate Attack


Sulphate Attack on concrete is one of the important aspects of Durability of concrete. Here the cubes are immersed in 5% of H2SO4 solution.

H. Scanning Electron Micrscopy (SEM)

The Morphological and Mineralogical composition of the deposited calcium carbonate crystals were investigated using Scanning Electron Microscopy (SEM).



Bacterial concrete



Normal concrete

VI. Conclusions

- The experimental study shows that the addition of bacteria Bacillus Subtilis in concrete shows improvements in various properties of concrete in terms of compressive strength, split tensile strength, porosity,
- As the bacteria can be produced in the laboratory, it could be proved to be safe and very cost effective.
- Bacterial concrete with a concentration of bacteria of 2x10⁸cells/ml was found to give best results out of the samples used.
- Hence it could be concluded that this particular concentration give optimum results which is proven by 40% increase in compressive strength and increase in split tensile strength when compared to conventional concrete.
- Bacterial concrete exhibited lower rate of water absorption than conventional concrete.
- This is due to the bacteria induced formation of Calcium Carbonate in the pores present in

WWW.IRJET.NET

concrete, leading to a lesser voids and hence a lesser permeability.

VOLUME: 06 ISSUE: 04 | APR 2019

- Bacterial concrete is less vulnerable. The study accomplishes that the use of bacteria in concrete enhances its strength and durability hence using this type of bacteria for self-healing mechanism in concrete can produce cost effective strong or durable structures.
- The experimental study shows that the addition of bacteria Bacillus Subtilisin concrete as 0, 20, 30, & 40 ml/ m³.Out of which 40 ml/m³ is the optimum dosage.

VII. References

IRIET

[1] Abhishek Thakur, Akshay Phogat, Khushpreet Singh "Bacterial Concrete and Effect of Different Bacteria On The Strength And Water Absorption Characteristics Of Concrete" Volume, Issue, September-October 2016, pp. 43–56, Article ID: IJCIET_07_05_006.

[2] E. Schlangen, H. Jonkers, S. Qian , A. Garcia "Recent advances on self healing of concrete" 2010 Korea Concrete Institute, Seoul, ISBN 978-89-5708-180-8.

[3 Jasira Bashir, IfrahKathwari, Aditya Tiwary and KhushpreetSingh "Bio Concrete- The Self-Healing Concrete" Indian Journal of Science and Technology, Vol 9(47), DOI: 10.17485/ijst/2016/v9i47/105252, December 2016.

[4]IS code books- 12269 – 1987, 383:1970, 10262-1982.
[5] L.Soundari, C.S.Maneesh Kumar, S.Anthoniraj "An Experimental Study On Strengthening Of Concrete By Using Bacterial Mineral Precipitation" Volume 2, Issue 9, December 2015.

[6] M Dhaarani1* and K Prakash "Durability Study on Bacterial Concrete—A Literature Study" Vol. 3, No. 4, November 2014.

[7] Meera C. M, Dr. Subha V. IOSR Journal of Mechanical and Civil Engineering (IOSR-JMCE) e-ISSN: 2278-1684,p-ISSN: 2320-334X, PP 01-07 "Strength And Durability assessment Of Bacteria Based Self-Healing Concrete".

[8] Mayur Shantilal Vekariya, Prof. Jayeshkumar Pitroda "Bacterial Concrete: New Era for Construction Industry" Volume 4 Issue 9- Sep 2013.

[9] .Mohit Goyal, P. Krishna Chaitanya "Behaviour of Bacterial Concrete as Self Healing Material" Volume 5, Issue 1, January 2015).

[10] Nele De Belie, "Application of bacteria in concrete: a critical review" RILEM Technical Letters (2016) 1: 56 – 61 ISSN 2518-0231.

[11] Pappupreethi K, RajishaVelluva Ammakunnoth, P. Magudeaswaran "BACTERIAL CONCRETE: A REVIEW" Volume 8, Issue 2, February 2017, pp. 588–594 Article ID: IJCIET_08_02_061

[12] Prerit Middha , A.J Sheth , Supriya Kale "Influence Of Bacteria On Durability Of Concrete By Bacterial Mineral Precipitation" Volume 02, Issue 06; June - 2016 [Issn: 2455-1457]. [13] S.Dinesh1, R.Shanmugapriyan & S.T.Namitha Sheen "A Review on Bacteria – Based Self-Healing Concrete" Vol-3, Issue-1, and 2017 ISSN: 2454-1362.

[14] Srisindhu1, M. Sheik Mohamed Anas "An Experimental Study on Bacterial Concrete" ISSN: 2321-9653; IC Value: 45.98; SJ Impact Factor :6.887 Volume 5 Issue XII December 2017.

[15] S.Soundharya, Dr.K.Nirmalkumar "Study on the Effect of Calcite-Precipitating Bacteria on Self-Healing Mechanism of Concrete (Review Paper)" July- 2014 Volume 1, Issue-4.

[16] Shubham Abhayanath Thakur, Sudesh Atmaram Thombare, Tanvir Liyamuhammed Kadvekar "Bacterial Concrete: A Review" ISSN 2394 – 3386 Volume 5, Issue 2 February 2018.

[17] .Dr. S.Krishnapriya, G.Mathan kumar, S.Sanjay raj, S.Manoj kumar, M.Vinothkumar "Cost Reduction in Bacterial Concrete by using Poultry Feed as an Alternate Substrate" Special Issue ICRTECITA April 2018.