International Research Journal of Engineering and Technology (IRJET) e-ISSN: 2395-0056 RIET Volume: 06 Issue: 04 | Apr 2019 www.irjet.net

Cross-Layer Design For Energy Efficient Multi-Cast Routing Protocol

Mobile Ad Hoc (MANET) Networks

P. Nandhini¹, M. Rathika², S. Poornachandran³, S. Nachimuthu⁴

1.2Assistant Professor, Department of ECE, Velalar College of Engineering and Technology, Erode ^{3,4}Assistant Professor (Sr. Gr), Department of ECE, Velalar College of Engineering and Technology, Erode ***_____

Abstract- The responsibleness of delivering packets through multi-hop intermediate nodes could be a vital issue within the Mobile circumstantial Networks (MANETs). The protocols employed in mobile ad-hoc networks square measure supported the stratified design. The stratified approach is extremely rigid and strict since every layer of the design is just involved regarding the layers at once higher than it or below it. Recent wireless protocols consider vital interactions among numerous layers of the network stack. A cross-layer style (CLD) introduces stack wide layer interdependencies to optimize network performance. The CLD use the state info flowing throughout the network stack to adapt their behavior consequently. during this paper, CLD primarily based design is planned, wherever the target is to produce an answer for power conservation, congestion management, and link failure management. As main contribution, analyze the combination of information measure utilization and clump schemes to support multi-hop communication in large-scale circumstantial networks. The link quality is set by the received signal strength at the physical layer. The channel interference, rivalry and Request to send /Clear to send packets of the Mack laver square measure wont to confirm the transmission power and make sure the Quality of Service at the applying layer Network machine 2(NS2) is employed to simulate the performance Quality of Services. The simulation result shows the Energy conservation and average finish to finish delay. Index Terms: MANET, Wireless video streaming, cross-layer design, QoS, MAC layer, Network layer.

Key Words: MANET, Wireless video streaming, cross-layer design, QoS, MAC layer, Network layer.

I. INTRODUCTION

The gigantic technological rejuvenation of wireless communication has been emerged in the system of mobile adhoc networks (MANETs) in current decade. MANETs are excellent networking structure that are based without any fixed infrastructure. Because of the highly dynamic, extremely mobile and self-configurable [1] nature of its autonomous nodes, performance of this network is outstanding in terms of transmission, throughput and reliability.

Nodes in the mobile adhoc networks are equipped with limited battery power which gradually diminishes as they do more and more processing task such as remaining active in the node, sending and receiving[2-3] hello messages, control information, data packets, forwarding packets and messages, processing routing logic, etc. So, in order to optimise the performance of the network, many routing protocols are proposed by many eminent researchers based on different network parameters such as power consumption, delay management techniques, etc. There are many existing routing protocols in MANET which are basically of two types. One category is table driven and another is on demand.

Mobile adhoc networks have very important application and operations in [5]battle fields and in disaster situations such as deployment of networks, high security measures in the network, any end to end transmission, mobile connectivity without failure, anti jamming mechanism, etc. All network activity must be done spontaneously without any link failure even in micro second level. The soldiers during on line battle should be able^[7] to remain continuously connected with each other in order to get any latest information, or command from their chief or to discuss before any action. Sometimes penetration of the satellite signals is not possible to caves or dense forest or under sea places where it is again challenging to sustain connectivity.

As adhoc on demand distance vector routing (MAODV) protocol in MANET is an efficient and on demand protocol, that supports immediate service for communication. Authors proposed a well designed and developed improved [8-11] MAODV concept. In MAODV functionality, whenever a sending station wants to transmit some data to a destination station, first of all a RREQ message is broadcast by the source. This RREQ travels from hop to hop across the consecutive nodes in a path, and this path is determined as per logic implemented in the particular protocol. Like this, a path is created and another reverse path just in the opposite routing direction is also stored in the routing table. This procedure helps in creation of a forward route for the data packets. In this conventional mode of operation, the end to end delay is highly affected and few routes which are centrally located in the network, gets overburdened, though some [12] other nodes remain idle for long time without any task of packet forwarding or processing. Therefore, this conventional method of routing that finds the shortest path instead of using a load balanced path is not appropriate for such a magnificent network like MANET. This type of unfair load balancing among MANET nodes and the power deficiency problem motivated us to consider a cross layer approach of power efficiency with development of a load balanced protocol for MANNET

II.CROSS LAYER CONCEPT

It may be required to accept new approaches in which the protocols can be designed by violating the reference layered architecture allowing direct communication between protocols in[11] non adjacent layers. Such violation of a layered architecture is termed as cross-layer design (CLD) sometimes called Delay-erred model.

Cross-layer feedback means interaction of a layer with any other [12] layer in the protocol stack. A layer may interact with layers above or below it. Weak Crosslayering: enables interaction among establishment at separate layers of the protocol stack; it thus represents a generalization of the closeness interaction concept of the layering paradigm to include "non-adjacent interactions". Strong cross-layering: qualify joint de-sign of the algorithms implemented within any entity at any level of the protocol stack where cross-layering optimization can lead to loss of independent features related to different layers. Potentially, powerful cross-layer design may provide higher performance at the [13-15] expense of narrowing the possible deployment outline and increasing cost and complication. An alternative notion is "evolutionary approach" for "weak cross-layering" and "revolutionary approach" for the "strong cross-layering".

The cross-layer design (CLD) approach is a new dynamic [6] area of analysis into MANET networks. This approach provides new possibilities to increase the performance and adapt-ability of MANET. Evolutionary approach to cross layer design is based on extending the layered structure to maintain compatibility with existing systems and networks. Examples are Layer Triggers, Event Helix Protocol, Mobile Man Project, Joint Secure Channel coding and designing a mobile broad-band wireless entry network. Revolutionary approach is not based on extending the layered structure. Hence, it is free from any existing execution. Examples are wireless sensor networks (WSNs) and Shannon Mappings. [8-11] Evolutionary approach to Cross Layer Design is based on expand the layered structure to maintain the similarity with existing systems and networks.

Cross Layer Design (CLD) intricate, mainly the combination of Network-Transport, Physical-MAC-Network combinations. Hence, their functionalities are also limited. There is no complete CLD solution covering issues like - fault tolerance, congestion control, energy minimization, flow control and power conservation. The main drawback of poorly framed cross-layer design are unstable system (tightly coupled protocols), uncontrolled stack design and mistaking implementation which degrades their performance. If proper care is not taken for CLD, it can create loops through unintentional interactions between different layers of the system. As destiny design [4] improvements are impossible, it will be difficult to find out exactly how a new modification will affect the overall system operation.

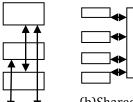
Layer triggers are commonly used in both wired and wireless network because of their low cost and ease of implementation and similarity with original inflexible lavered structure. Predefined signals used to inform special events between protocols are named as layer triggers. For example - The Explicit Congestion Notification (ECN) bit. Event Helix Protocol Design – It is based on incorporating cross layer design principles used in CLD protocols. It uses equalized interface between different layers, and is able to decouple the separate protocol layers. [15-16] In Event helix design, layers can be inserted or re-moved without changing the implementation details of individual layers. For example, encryption need not be supported by application, substitute and IP security layer is inserted between the Network layer and Data Link Layer.

Mobile Man project design goal is to maintain the satisfaction of a modular architecture without modifying each layer's core function for a robust upgrade environment. In this paper, authors aim to avoid duplicating efforts for accumulate, internal state information, increased local interaction among protocols, minimized remote communications leading to saving network bandwidth. Joint Secure Channel coding (JSCC) shares information between source coder, the channel coder and exploit soft information from the Physical Layer. Shan-non mapping is a common JSCC technique. Designing a Mo-bile Broadband Wireless Access Network-The scheduler having substantial set of cross-layered information is the[9] focal point for achieving any Cross Layer Design Optimization.

Cross layer designs avoid duplicating efforts to gather internal state information leading to a more efficient design. Cross layer design are based on knowledge derived from wireless networking, signal processing and information theory fundamentals. Hence, CLD are efficient enough to slove the accessibility problem in ad hoc networks. Multiple cross-layer design are anticipated to come in near future to serve as combined solution for different QoS issues in MANETs.

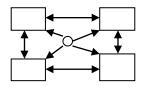


Fig 1 There are three different cross layer designs: Direct Communication between two adjacent layers, Shared database and Heap architectures of completely novel approaches as shown in Fig. In Direct Communication, shared variables, inside packets or layer triggers may be used. In shared database approach, methods exist to retrieve/insert data from/into the common data-base. Heap architectures exploit new concept [1] for protocol information sharing. The specific characteristics of MANET leads to problems that the CLD is trying is solve, when the solutions can be divided into the following areas:



(b)Shared data base

(a)Direct Communication



(c)New abstraction

Fig 1. Cross layer designs Types

A. Adaptation and self-organization

The system may be called adaptive if they can regulate to dynamically changing topology, shared medium contention, varying traffic patterns and distributions while keeping their organization as much as possible intact. Due to presence of[16-17] decentralized self-determining entities operating in dynamic environment, MANET nodes spontaneously create a globally coherent pattern out of local interactions.

B. Mobility

In mobility models, nodes present behavior as per definition of underlying mobility model and this greatly impacts overall network configuration and capacity.

C. Energy Control or power Control

Power consumption is the most suitable metric to be adopted by a routing decision in MANET. Hence, the need appears to develop a cross layer design for Power conservation.

D. Different QoS requirements

Delay, jitter, system buffer, network/system bandwidth and error rate are disparate QoS constraints. Bandwidth, latency, jitter and loss are network layer QoS. Different traffic behaviors have their particular QoS requirements.

E. Security

Security aims to remove multiple layers of encryption and security attack. Security represents one of vital [10] QoS dimension.

III. CROSS LAYER PROPOSED METHOD

The proposed a cross layer mechanism between the data link layer and the network layer by introducing a friendly packet between the two layers. To overcome the overhead of route finding in terms of delay and power consumption. we suggest that this friendly packet provides necessary information from the [7] data link layer to its upper network layer. Developed an improved channel access technique at the MAC layer which is similar to HCCA controlled channel access (HCF) to make it compatible to work with PDO-AODV. These two new techniques at two different layers when function together achieves better performance in terms of throughput, packet delivery ratio and network life time.

A. Medium Access Controller Functionality

Medium access control (MAC) layer of data link layer co-ordinates and manages the wireless medium and the radio channels required by the stations by properly utilising the protocols and interfaces over the channel. It is an intermediate layer between the network layer and physical layer that offers the interior framing activity by conversion with network stations and backbone network.

Challenges in MAC layer design – radio frequency-based link quality – Within the ISM band, there is noise, interference, unauthorized and unlicensed computing components, and fading of spectrum signals.

Hidden and exposed station problem – Collision frequently occurs in wireless channel[3] due to simultaneous data transmission between stations without noticing the boundary of radio waves resulting in packet loss and retransmission. To solve these problems, RTS and CTS signals are used in MACA and MACAW protocol.

Enhanced distributed channel access (EDCA) and HCF controlled channel access (HCCA) are the basic mechanisms provided by [5] HCF function. The first one is an additional form of the distributed coordination function (DCF) and the later is an additional form of point coordination function (PCF), which are defined in IEEE



802.11 standard.[6] The HCCA utility functions in the communication-based approach.

B. Carrier Sensing in MAC Layer

(i) Physical carrier sensing: Depending on the strength of the signal, from many other sources in the channel these functions check the strength of signal.

(ii) Virtual carrier-sensing: This mechanism is done using an intermediate time period in 802.11 frames by network allocation vector (NAV). NAV is a logical timer that holds a medium for reservation for a particular time period. For carrier sensing and channel access instead of conventional polling mechanism of HCCA, we have implemented the low latency queuing (LLQ) procedure for efficient as this algorithm is found to be improved than all other scheduling algorithm like FIFO, priority queuing, weighted fair queuing. [7-9]

C. Low Latency Queuing Algorithm

Individual traffic classes are placed in a single queue as per LLQ algorithm for scheduling real time tasks. There is an option in LLQ algorithm to handle the strict-priority queuing scheme to allow delay sensitive traffic flow. For example, voice packets will be processed first before any other packets are processed. Special attention is given to delay sensitive traffic flow.[1] One or more number of classes can get the priority status. Main difference among the LLQ and the priority queuing is the fact that the Strict Priority queue facility of LLQ algorithm never allows any other queue to go to starvation. Bandwidth reservation mechanism is employed for strict priority-based queuing in LLQ.

D. Cross Layer Communication

Figure 2 describes the functional block diagram of the cross-layer interaction. As explained above, a friend packet is sent by the data link layer to provide quick service and support to the network layer PDO AODV protocol during path finding process.

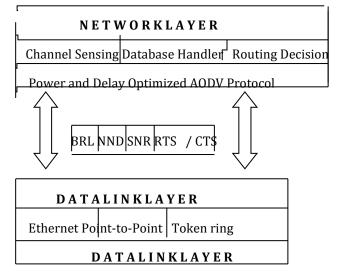


Fig 2. Cross layer communication

The packets contain the broken link (BRL) field that provides the possibility of broken link due to mobility of the forwarding node. The neighbor node detection (NND) field sends the nearest updated neighbor node information which can be quickly updated in the routing table. Signal to noise ratio (SNR) field provides strength of noise in wireless channel while the packet is transmitting. RTS/CTS packets convey the control information like request to send data to that particular node and clear to send data that offers total time for which the channel remains eventful.

IV.SIMULATION RESULTS

Network Simulator, NS2 is used for the demonstration. The simulation area is a square and the nodes are placed uniformly. Each node chooses a random point and moves towards that point with non-specific speed chosen between minimum and maximum values. The nodes use distributed coordination function of IEEE 802.11 standard with RTS/CTS extension. Simulations are executed for 1200s for three rounds at varying values. The parameters along with the corresponding values that are considered to carry on the simulation are enlisted in given graph structures.

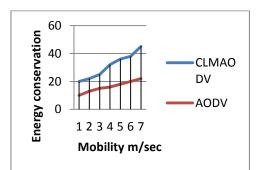


Fig 3 Energy Conservation

The above graph shows the Mobility Vs Energy conservation method of CLMAODV and MAODV.Further the graph shows CLMAODV is 60% better than the MAODV

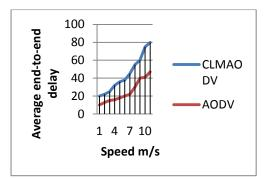


Fig 4 Average end to end delay

The above graph shows the Speed Vs Average end-to-end delay method of CLMAODV and MAODV.Further the graph shows CLMAODV is 75% better than the MAODV

V.CONCLUSION

The high mobility and heterogeneous nature of the ad-hoc network results in crash. The proposed crosslayer design is aimed to provide a solution for unidirectional link non-success management, reliable route discovery, and power conservation. The link quality can be forecast by the received signal strength from the physical layer. The links having low signal strength can be throw out from the route selection. From the MAC layer, the minimum power required can be estimated by performing RTS/CTS packet exchange. Based on this, the application layer can readjust the transmission rate, to avoid crash.

One of the successful methods to reduce collision is to accompany the cross-layer design to achieve greater network capacity and spatial reuse. The proposed crosslayer design makes the AODV routing protocol to hold on with heterogeneously powered ad-hoc networks by identifying and rejecting the asymmetric links at the RREQ broadcast stage itself. The most important reality is the network designers who must list down the conditions under which cross layer design would improve the performance. To make accurate assessment of the state of the network efficient mechanisms need to be built into the protocol stack.

REFERENCES

[1] JIA Shijie, XU Changqiao,Gabriel-Miro Muntean,GUANJianfeng,ZHANGHongke (2013),``Cross-Layer and One-Hop NeighbourAssited Video Sharing Solution in Mobile Ad Hoc Networks,"China Communications.

- [2] Mahendra Kumar S and GunaSekar T, (2016) "Cross-Layer Design for Energy Efficient Multicast Video Transmission over Mobile Ad Hoc Networks", Asian Journal of Research in Social Sciences and Humanities, Volume 6, Issue 9, Pages 719-734.
- [3] Mahendrakumar Subramani and SenthilprakashKuppusamy, (2011) "Improving congestion control performance and fairness in multihop ad hoc network", International Journal of Networking and Virtual Organisations, Inderscience Publishers, Volume 9, Issue 1, Pages 86-101.
- [4] Mahendrakumar Subramaniam and Sasikala Ramasamy, (2014) "A survey on performance analysis of energy aware multicast routing protocols in mobile ad hoc network", International Journal of Networking and Virtual Organisations, Inderscience Publishers, Volume 14, Issue 4, Pages 340-354.
- [5] K.S.Tamilselvan, S.MahendraKumar and K.Senthil Prakash, (2012) "Design Of Compact Multiband Microstrip Patch Antennas"; Journal of Global Research in Computer Science, Vol. 3, No. 11.
- [6] Subramaniam, Mahendrakumar and Thangamuthu, GunaSekar, "An Analyzing of Cross Layer Design for Implementing Adaptive Antenna Technique in Mobile Ad-Hoc Networks", Journal of Testing and Evaluation, Vol. 47. No. 6, 2018, https://doi.org/10.1520/JTE20180446. ISSN 0090-3973.
- [7] Navinkumar V and Mahendrakumar S, (2015) "Thermoelectric Peltier Plate Based on DC-DC Convertor ror BESS in Automobiles", Transactions on Engineering and Sciences, Special Issue on International Conference on Synergistic Evolutions in Engineering (ICSEE), pp. 50 – 53.
- [8] NandhiniSoundarajan, MahendraKumar Subramaniam, Deepika Sivakumar and BoovithaThirumoorthy, (2014) "Execution of Asynch Execution of Asynchronous Substitution Box ronous Substitution Box ronous Substitution Box byLight Credence Mix- Credence Mix-Column Renovation", IJRIT International Journal of Research in Information Technology, Volume 2, Issue 4, April 2014, Pg: 830- 835.
- [9] Mahendra Kumar S, Senthil Prakash K, Chandrasekaran, V and Sasikala, R, (2012) "Stable And Energy Efficient Routing For Mobile Ad-Hoc Networks Using Backbone Nodes", International Journal of Advanced Research in Computer Science, Vol. 3, Iss. 2, pp. 303 – 308.



- [10] Preethi S, Shobanadevi K, Swathi S and Vijay S and Mahendrakumar S, (2018) "An improved direction of arrival (DOA) estimation algorithm and beam formation algorithm for smart antenna system in multipath environment", International Journal of Intellectual Advancements and Research in Engineering Computations, Volume 6, Issue 1, pp. 343 – 347.
- [11] GUAN Quansheng,YU F R,JIANG Shenming (2012), ``Topology Control in Mobile Ad Hoc Networks with Cooperative Communications, "IEEETrans.Wireless Communications, 19(2):74-79.
- [12] XU Changqiao,LIUTianjiao,GUANJianfen (2011),``Performance Evaluation of Multimedia Content Distribution over Multi-Homed Wireless Networks,"IEEE Trans,Broadcasting,57(2):204-205
- [13] WANG Danqi,YEO C K K (2011), "Superchunk-Based Efficient Search in P2P VoD System Multimedia," IEEE Trans. Multimedia, 13(2):376-387
- [14] LUSS H (2010), "Optimal Content Distribution in Video On-Demand Tree Networks,"IEEETrans.Man and Cybernetics,Part A: System and Humans,40(1):68-75
- [15] XU Tianyin,CHENJianzhong,LIWenzhong (2009),``Supporting Operations in Derivative Tree-Based P2P Streaming Systems,"IEEE Trans,4-5
- [16] XU Changiao,MUNTEAN G M,FALLON E (2009), "Distributed Storage Assited Data-Driven Overlay Network for P2P VoDServices," IEEE Trans,Broadcasting,55(1):1-10
- W Р K,JINXing,CHAN S Н [17] YIU G (2007), "Distributed Segment Storage for Peer to-Peer Interactive Video Streaming,"IEEEJournal,Selected Areas in Communications, 25(9):1717-1731.
- [18] LIU C L,WANG C Y,WEI H Y (2010), "Cross-Layer Mobile Chord P2P Protocol Design for VANET,"ChinaCommunications,International Journal Ad Hoc and Ubiquitous Computing,6(3):150-163.
- [19] COUTO DA SILVA A P,LEONARDI E,MELLIA M (2011), "Chunk Distributed in Mesh –Based Large –Scale P2P Streaming Systems,"IEEETrans,Parallel and Distributed Systems,22(3):451-463.IEEE standard 802.11, Part 11: Wireless LAN Medium Access Control and Physical Layer Specifications, 1999.
- [20] V. Srivastava and M. Motani, "Cross-Layer Design: A Survey and the Road Ahead", IEEE Communications Magazine, Vol. 43, No. 12, pp. 112-119, 2005.
- [21] C. E. Perkins, E. M. Royer, and S. R. Das, "Ad-hoc On-demand Distance Vector (AODV) Routing",

IETF MANET Working Group, IETF RFC 3561, Jul. 2003.

- [22] S. Shakkotai, T. S. Rappaport, and P. C. Karlsson, "Cross-Layer Design for Wireless Networks", IEEE Communications Magazine, Vol. 41, pp. 74-80, Oct. 2003.
- [23] L. Chen, S. H. Low, M. Chiang, and J. C. Doyle, "Cross-layer Congestion Control, Routing and Scheduling Design in Ad-Hoc Wireless Networks", Proc. of 25th IEEE International Conference on Computer Communications, pp 1-13, Apr. 2006.
- [24] B. Ramachandran and S. Shanmugavel, "Received Signal Strength based Cross-Layer Designs in Mobile Ad-Hoc Networks", IETE Technical Review, Vol. 25. No. 4, pp. 192-200, 2009.
- [25] J. Premalatha, P. Balasubramanie, and C. Venkatesh, "Cross-Layer Design to Improve QoS in Mobile Ad-Hoc Networks", Journal of Mobile Communication, Vol. 2, No. 2, pp. 52-58, 2008