

International Research Journal of Engineering and Technology (IRJET)

**T** Volume: 06 Issue: 05 | May 2019

www.irjet.net

# A RESEARCH ON FOAMED BITUMEN

# Sarvesh Kumrawat<sup>1</sup>, Prof. Vinay Deulkar<sup>2</sup>

Abstract - For many decades, bitumen has been successfully used in asphalt concrete to pave roads. Despite continuous improvements to bitumen production processes, mix design and pavement design, there are limits to the extent that bitumen can surmount the challenge. Accelerating wear and tear caused by heavy traffic and harsh climates are taking a toll. In addition there are increasing demands for quieter and safer roads. In India about 90% of roads are bitumen paved. Pavement industry has developed rapidly all over the world during the last few decades, especially in developing countries. Following the rapid development, increased traffic load, higher traffic volume, and insufficient maintenance led to many severe distresses (e.g. rutting and cracking) of road surfaces. The harsh reality was demanding more on bitumen quality. Considering all these problems it is seen that using plain bitumen is not sufficient now a days due to increase in distress therefore considering the need of modification of bitumen, foaming of bitumen is also a step towards modification of bitumen.

Keywords: Foamed Bitumen, Modified Bitumen, Characteristics, Test Results.

#### I. INTRODUCTION

#### A. Foamed Modified Bitumen

Foamed asphalt is a mixture of aggregates (stone and soil) and foamed bitumen. The bitumen is foamed by an innovative process, harnessing the usually undesirable reaction which occurs when hot bitumen is contaminated with water.

Foamed asphalt mix refers to mixture of pavement construction aggregates and foamed bitumen. Foamed bitumen is produced by a process in which water is injected into the hot bitumen resulting in spontaneous foaming. Water on contact with hot bitumen is turned into vapor, which is trapped in thousands of tiny bitumen bubbles. Incorporating foamed bitumen into the aggregates produces foamed asphalt mix.

In order to mix bitumen with road-building aggregates, first it is needed to considerably reduce the viscosity of the cold hard binder bitumen. Traditionally this was done by heating the bitumen and mixing it with heated aggregates to produce hot mix asphalt. Other methods of reducing the bitumen viscosity include dissolving the bitumen in solvents and emulsification. In the foam state the bitumen has a very large surface area and extremely low viscosity making it ideal for mixing with aggregates.

The very basic concept behind the foaming of the bitumen by adding cold water in hot bitumen is shown diagramticaly in the following figure.

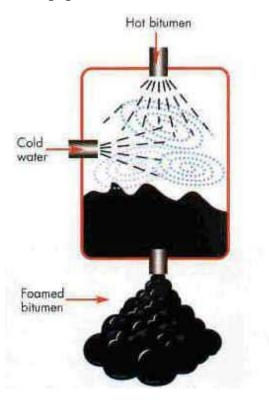


Figure 1 foaming of bitumen

In foamed state, the bitumen is ideal for mixing with fine aggregates. Increases the workability. In foamed state, bitumen has a very large surface area and an extremely low viscosity. Increases the surface tension which reduces water percolation. Also increases fatigue and rut resistance. International Research Journal of Engineering and Technology (IRJET)

🕅 Volume: 06 Issue: 05 | May 2019

#### **B. Foamed Bitumen Apparatus**

A device for producing small-scale batches foamed bitumen. The device has a first pressurized, holding chamber for heating bitumen to a selected temperature, a second pressurized, holding chamber for heating bitumen additive (e.g., a foaming agent or chemical additive) to a selected temperature, and various conduits and valves as needed for delivering heated and pressurized bitumen with heated and pressurized additive to a mixing chamber having a selected volume to produce foamed bitumen. A method of producing foamed bitumen, the method comprising the steps of:

1. Heating bitumen to a selected temperature in a first holding chamber,

2. Heating additive to a selected temperature in a second holding chamber,

3. Pressurizing the bitumen to a selected air pressure in said first holding chamber,

4. Pressurizing the additive to a selected air pressure in said second holding chamber,

5. Mixing the heated and pressurized bitumen with the heated and pressurized additive in a mixing chamber having a selected volume to form a foamed bitumen, and collecting the foamed bitumen in a container.

Due half-life period of foamed bitumen it has to mix and laid fast and in continuation so therefore the setup consist of mixer, foam layer in continuation.

#### **II. METHODOLOGY**

As in foreign countries cement and lime are used as filler materials but in India the most common filler material used is stone dust, so the same stone dust as an filler material along with foamed bitumen and road construction aggregates as per IRC grading for surface course layer is been used.

All the tests has been conducted according to IRC specifications so that the result will be feasible in India and Indian condition. The IRC : 37-2012 has been used for conforming the specification given for the flexible pavement construction in India.

As this foamed bitumen asphalt method is being practiced in foreign countries for pavement construction and also for soil stabilization, we wanted to check whether it is feasible in India since the boundary conditions are different and method of construction is also different.

#### A. Materials

- 1. Aggregates
- 2. Stonedust
- 3. Bitumen (60-70 grade)
- 4. Water

Aggregates used were according to the IRC grading for surface course as follows

<b>Table 1: Grading of Aggregates</b>	s for Surface Coarse
---------------------------------------	----------------------

Size	% lesser than	Wt lesser than 10 kg sample	Weight
12.5mm	100	10kg	1kg
1.mm	90	9kg	2.5kg
4.75mm	65	6.5kg	2.25kg
2.36mm	42.5	4.5kg	1kg
600 µ	23.5	2.35kg	0.55kg
300 µ	18	1.8kg	0.4kg
150 μ	12	1.2kg	0.5kg
75 μ	7	0.7kg	0.7kg



Figure 2 sample of foamed bitumen

#### **B.** Preparation of Samples

The foamed bitumen has been prepared by traditonal method by heating bitumen on electric coil heater upto temperature  $150^{\circ}$ C to  $180^{\circ}$ C and spraying water (2.5% by weight of bitumen) on it along with diesel as foaming agent.



📅 Volume: 06 Issue: 05 | May 2019

Bitumen grade - 60-70

Heating apparatus – Electric oven

Water – Sprayed using spray bottle

Got foamed bitumen, this foamed bitumen is used for further experimental purpose. This prepared foam of bitumen is to be handeled carefully and to be mixed with the aggregates in its foamed state because in the foamed state the viscosity of the bitumen in very less and due to expansion it becomes very easy to mix with less quantity and and also good coating of the aggregates is achieved

#### **C. Material Properties-**

The foaming properties are characterized by two terms: Expansion ratio and half life.

**Expansion Ratio-** The ratio of the maximum volume of foamed bitumen compared to the volume of unfoamed or conventional bitumen.

**Half Life-** The time taken for the volume of foamed bitumen to settle to half of the maximum volume achived due to foaming.

It is important that sufficient expansion ratio and half life characteristics are present to ensure adequate coating of the fine particles by bitumen.

Only the foaming water can be changed readily to improve the foaming characteristics. Testing indicates the best foaming properties are usually achived with water content of 2.5%.

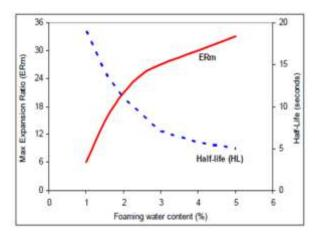


Figure 3 half life and expansion ratio

#### **III. TESTS PERFORMED**

- 1. Penetration test
- 2. Ductility test
- 3. Softening point test
- 4. Marshall stability test

By these tests characteristics of plain bitumen and foam bitumen have been compared.

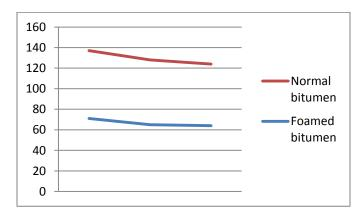
#### **IV. RESULTS AND DISCUSSIONS**

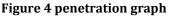
## 1) Penetration Test

Penetration indicates consistency of bitumen. From penetration test on pure bitumen and foam bitumen, it is found that the penetration value is reduced since foam bitumen has higher stiffness and it gets harder. Higher values of penetration indicate softer consistency. Due to foaming of bitumen, as the penetration value decreases the consistency increases. In warmer region lower penetration grades are preferred to avoid softening of bitumen. Therefore foaming the can be considered beneficial.

#### **Table 2: Penetration Value Test Results**

READING NO.	PURE BITUMEN	FOAMED BITUMEN
1	71	66
2	65	63
3	64	60
Average	66.66	63





# 2) Ductility Test

In flexible pavement design, it is necessary that binder should form a thin ductile film around aggregates so that physical interlocking of aggregate is improved. From the test results, it is found that ductility or the stretching ability of the bitumen is increased due to foaming. Therefore it is beneficial to avoid cracking of flexible pavement due to repeated traffic load and it provides impervious pavement surface.

#### **Table 3: Ductility Test Results**

PARAMETER	PURE BITUMEN	FOAMED BITUMEN
DUCTILITY VALUE (CM)	90	108

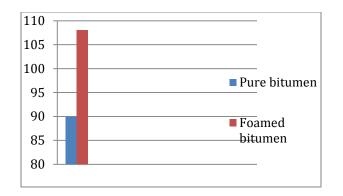
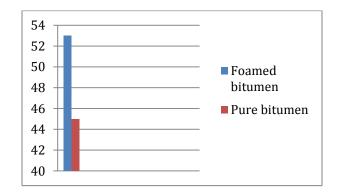


Figure 5 ductility graph

# 3) Softening Point Test

Softening point indicates the temperature at which binder possess the same viscosity. Bituminous material do not have a melting point. Rather, the change of state from solid to liquid is gradual over a wide range of temperature. Softening point has a particular significance for materials to be used as joint and crack fillers. Higher softening point ensures that they will not flow during service. Higher the softening point, lesser the temperature susceptibility. Bitumen with higher softening point is preferred in warmer places.

PARAMETER	PURE BITUMEN	FOAMED BITUMEN
SOFTNING	45	53
POINT VALUE		
(°C)		



#### Figure 6 softening chart

## 4) Marshal test

Strength is measured in terms of stability, which is the resistance to the plastic deformation of bituminous concrete. After foaming of the bitumen the mixture becomes stiffer as it can be seen by a decreased penetration value and high softening point, resulting into higher stability values. As the stability of the bituminous concrete increases, its strength increases.

Flexibility is measured in terms of flow value, which is the measure of the deflection of the cylindrical specimen of bituminous concrete. Ideally the flow value should be as minimum as possible. The deflection is an important criteria while judging pavement performance. After foaming of the bitumen as the mixture becomes stiffer, the flow valve decreases indicating more resistance to deflection.

For an ideal sample, the stability value should be higher and the flow value should be lower. Both the values, stability and flow were as required showing a positive result after foaming of the bitumen. Stability and flow values were found for bituminous concrete made with pure bitumen and recycled aggregates. Since the aggregates were recycled it previously had certain bitumen content. The recycled aggregates showed higher stability values and lower flow values as compared to Combination 1 (Pure Bitumen and Fresh Aggregates). From the test results it can be stated that, in general use of recycled aggregates is a good option helping to save use of fresh aggregates and reducing the binder content.

#### Combination (1) Pure bitumen and fresh aggregate

SAMPLE NO.	STABILITY(KN)	FLOW(MM)
1	13.90	4.2
2	13.85	3.35
3	14.35	3.66

## Combination (2) foamed bitumen and fresh aggregate

SAMPLE NO.	STABILITY(KN)	FLOE(MM)
1	17.54	3.4
2	18.32	3.3
3	19.14	2.2



Figure 7 marshal apparatus

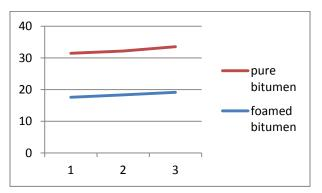
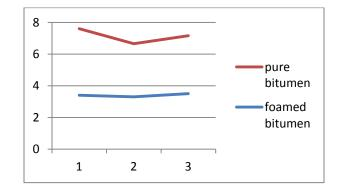


Figure 8 stability curve



#### Figure 9 flow curve

## CONCLUSIONS

On the basis of the study performed and test results on foamed bitumen, we can conclude the following points,

1. Based upon the laboratory foaming experiment, 2.5% water content was selected as the optimum foaming water content, along with  $170^{\circ}$ C 60-70 grade bitumen, to produce the foam bitumen whose expansion ratio was 2.5-3 times that of the original and half-life was around 10 seconds.

2. The addition of foamed bitumen significantly improved the performance of the pavements.

3. From penetration test on foam bitumen, it is found that the penetration value is reduced since foam bitumen has higher stiffness and it gets harder. Due to foaming of bitumen, as the penetration value decreases the consistency increases. In warmer region lower penetration grades are preferred to avoid softening of bitumen.

4. Ductility or the stretching ability of the bitumen is increased due to foaming.

5. Foam bitumen had a higher softening point. It can be successfully used as joint and crack fillers. Higher softening point ensures that they will not flow during service. Bitumen with higher softening point is preferred in warmer places.

6. After foaming of bitumen there is better adhesion in between bitumen and aggregates, thereby reducing water susceptibility.

7. Pavement behaves in a ductile manner and shows good performance even in presence of water.

8. The foamed bituminous concrete showed higher stability (strength) values and lower flow (deflection) values which is very desirable as compared to conventional bituminous concrete.

9. The foamed bituminous concrete made using recycled aggregates showed highest stability values and low flow values as compared to all combinations.

10. Recycled aggregates can be successfully used and foam bitumen can be used as a technique of full depth reclamation (FDR).

11. The technique of foamed bitumen can be successfully used where there is hot climate, road failure due to water susceptibility. It can be used in India since there are similar exposure conditions.

#### REFERENCES

[1] Yue Huan, Komsun Siripun, Peerapong Jitsangiam and Hamid Nikraz 'A preliminary study on foamed bitumen stabilisation for Western Australian pavements' (2010). Scientific Research and Essays Vol. 5(23), pp. 3687-3700.

[2] Pengcheng Fu, David Jones, John T. Harvey, Sved A. Bukhari 'Laboratory Test Methods for FoamedAsphalt Mix Resilient Modulus'(2009) Road Materials and Pavement Design. Volume 10 – No. 1/2009, pp 187-212.

[3] Allen Browne 'Foamed Bitumen Stabilisation in New Zealand'Hiway Stabilizers New Zealand Ltd.

[4] J.M.Ramanujam, J.D.Jones 'Characterisation of Foam Bitumen Stabilisation' (2000), Road System and Engineering Technology Forum.

Kendall. Bruce [5] Martin Baker. Peter Evans, Jothi Ramanujam 'Foamed Bitumen Stabilisation'.

[6] D Alabaster, J Patrick, Haran Arampamoorthy, Dr A Gonzalez have done study on 'The design of stabilised pavements in New Zealand' (2013), New Zealand Transport Agency research report 498.

[7] Andrew Eller, Roger Olson 'Recycled Pavements Using Foamed Asphalt in Minnesota', (2009), Office of Materials & Road Research Minnesota Department of Transportation. **Pavements Using** 

[8] Ramanujam, Jashon, Michael Janosevic 'Design, Construction And Performance Of Insitu Foamed Bitumen Stabilised Pavements' (2009). Queensland Roads Edition No 7.

[9] O.R. Larsen, Moen, C. Robertus, B.G. Koenders 'Wam Foam Asphalt Production At Loweroperating Temperatures As An Environmental friendly Alternative To Hma', (2004) 3rd Eurasphalt&Eurobitumine Congress,Paper 137, pp.641-650.

[10] K.M.Muthen 'Foamed Asphalt Mixes', (1999), CSIR TRANSPORTEK, Contract Report CR-98/077.

[11] Ruenkrairergsa 'Engineering Properties Of Foam Bitumen Mixtures In Thailand' Proceedings of the 8th Conference on Asphalt Pavements for Southern Africa (CAPSA'04).

[12] Abhishek Bejjenki 'Performance of Bituminous Mixes with Modified Binders' SSRG International Journal of Civil Engineering (SSRG-IJCE) - volume 2 Issue 3 March 2015

[13] IRC:37-2012 'Guidelines For Design Of Flexible Pavements'.