WWW.IRJET.NET

E-ISSN: 2395-0056 P-ISSN: 2395-0072

# URLS CLASSIFICATION PREDICTION

# AN APPROACH USING MACHINE LEARNING

# K.V.S.S. Siddhartha

Student, Electronics and Communications Engineering, GITAM DEEMED TO BE UNIVERSITY, Hyderabad, India \*\*\*

**Abstract**: Our computers are always susceptible to the attackers who are on a constant outlook for one trivial lapse that cybernauts might commit. From this standpoint, the study in question, mainly deals with the machine learned classification algorithms that are employed to detect the skeptical URLs and categorizing them into respective types namely malware, benign, spam, phishing, and defacement URLs. The approach is initiated by importing the data set and priming it with required preprocessing techniques to prepare it for the algorithm exposure. The assignment can be carried out using the numerous python libraries on a platform, Anaconda. This platform contains Jupyter notebook, a web application which is used to create and share the documents with live code, numerical and narrative data cleaning, etc. It is an open source web application. The algorithms used were classification algorithms namely Random forest classifier (RFC), (KNN) and Decision tree algorithm. After preprocessing the respective data set, it undergoes the training and testing through which the accuracy of the algorithm is determined. The results of the conducted experiments are as follows.

Key Words: Machine Learning, Classification, Cybersecurity, Algorithms, Prediction Model

#### 1. Introduction

Machine learning is a subgroup of Artificial intelligence that deals with the objective study of algorithms and the actuating models that the computer needs to perform a certain specific task without explicit programming. Instead it relies on patterns and interpretations. Based on the functionality machine learning is classified into two types namely supervised and unsupervised learning.

If a machine-learning algorithm learns from an instance or an example from the example data and if it's corresponding goals consist of numerical and string type of values or labels then it is said to be supervised learning, labels include classes or tags, which predicts the correct response in later stages when given a new example.

In this type of learning, the algorithm learns from the plain examples alone. It has to determine data patterns on its own as there is no corresponding response. The new features such as class or a new series of un-correlated values are represented in this type of learning. Useful for providing meaning to the data by giving insights and new useful inputs to supervised machine learning.

#### 1.1 Data Mining, Machine Learning, and Deep Learning

The same algorithms and techniques are used in machine learning and data mining except for the kinds of predictions that vary. Machine learning reproduces known stencil and knowledge and mining discovers unknown parameters. They supplement that information to data, decision-making, and actions.

Using advanced computing power Deep learning on the other hand is a type of neural network. They supplement the large amounts of data for learning, understanding, and identifying complicated stencils. The examples of deep learning are Automatic language translation and medical diagnoses.

Popular Machine Learning Methods

It is actuated that about seventy percent of the machine-learned algorithms are supervised and about ten to twenty percent are unsupervised. Other methods aggregate the remaining 10 percent. Those rarely used methods include reinforcement learning and semi-supervised learning. The next biggest question is precisely how those machines will be trained?

# 1.2 Supervised Learning

When the inputs and possible outputs are known beforehand and are distinguished, then the algorithms are trained using this type of learning with labeled instances. Let us consider the following example, to grasp this better, Data points named as F (failed) or R (runs) in the equipment.

The supervised learning algorithm would take an input set and the associated outputs that are correct to find errors. The model would, additionally, alter the model accordingly. Supervised learning takes place through approaches such as Prediction, Classification, Regression and Gradient boosting. The aforementioned learning is pattern identification learning. Thus, the patterns associated are used in the prediction of additional unlabeled data and label values. Predicting future values using historical values, Identifying the fraudulent are some of the common applications of supervised learning.

# 1.3 Unsupervised Learning

Unsupervised learning deals with data sets that do not have historical data. This characteristic of unsupervised learning makes it distinguished from supervised learning. To find the structure, it explores the eclipsed data. This kind of learning works best for transactional data; for instance, it helps in identifying customer segments and clusters with certain attributes—used in content personalization.

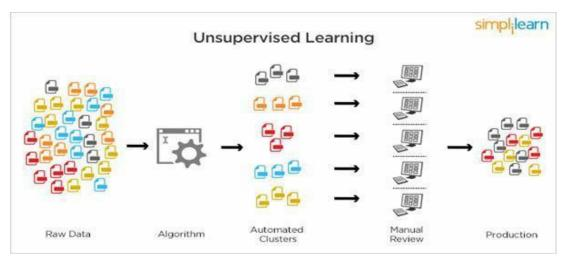


figure 1.1 unsupervised learning.

Popular techniques where unsupervised learning is used also include self-organizing maps, nearest-neighbor mapping, singular value decomposition, and k-means clustering. The mundane examples of unsupervised learning are text topics of segments, online recommendations and testimony of data outliers.

# 1.4 Semi-supervised learning

Semi-supervised learning is the bit of a cusp of both supervised and unsupervised learning. It utilizes both the type of data namely labeled and unlabeled for training. In such a case, the unlabeled data is taken in a large proportion whereas the labeled data is taken in small proportion. As the name indicates semi-supervised learning is a combination of supervised and unsupervised learning.

With more common supervised machine learning methods, you train a machine learning algorithm on a "labeled" dataset in which each record includes the outcome information. The well-known scenario of machine learning is that the engineer is exposed to lots and lots of data. but it was defined by the most unassuming resources. the unlabeled data is used to gain more consideration towards the generic population format.

E-ISSN: 2395-0056 P-ISSN: 2395-0072

# 1.5 Reinforcement learning

This is a bit like the traditional type of data analysis; the algorithm discovers through trial and error and decides which action results in greater rewards. The agent, the environment and the actions are the three major components that can be identified in

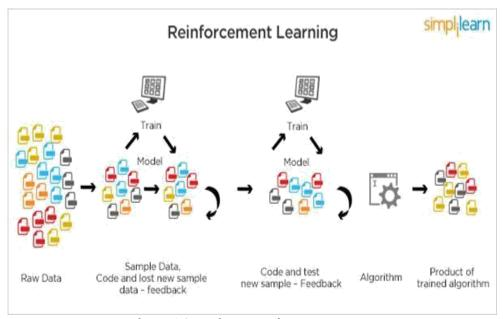


figure 1.2 reinforcement learning

Reinforcement learning functionality. The agent is said to be the learner or decision-maker, everything that the agent interacts with includes the environment, and the tasks the agent performs are actions. Reinforcement learning is one of the areas of interest in Machine Learning. In a particular scenario, reinforcement learning is adept in maximizing the reward by taking appropriate action. Also it helps systems to take a particular path in a time of query and is mainly used in software systems.

From that we can infer that software agents are ought to take the actions in reinforced learning to accredit the point of aggregate reward. The model figures out the credit point initiating from arbitrary trails to refined approach and extraordinary accomplishments.

Having the advantage of many trails and search, the resourcefulness of machines is said to be the result of reinforcement learning nowadays. Also its ability to run on the powerful computer infrastructure makes the reinforcement learning the game-changer in artificial intelligence.

#### 1.6 Unsupervised vs. Supervised learning

The dataset that is labeled as a known value for the target variable is used in supervised learning to uncover insights, patterns, and relationships. During training machine learning algorithms must be provided with the correct answers for the problem. This learning process includes the relation of features to a target which allows the algorithms to bring the insights to light and make a prognosis about the future fallouts from the respective datasets.

Supervised machine learning enables the organizations to utilize data and make them understand resulting in the prevention of undesired consequences or advance the desired outcomes as they turn data into real, actionable insights. the target variables are used in Supervised Machine Learning as it uses those cases in Supervised machine learning, which is one of the most powerful engines that empowers AI systems in faster decision making and with accuracy more than humans. Businesses across industries use it to solve problems like:

WWW.IRJET.NET

E-ISSN: 2395-0056 P-ISSN: 2395-0072

- 1. Reducing customer churn
- 2. Determining customer lifetime value
- 3. Personalizing product recommendations
- 4. Allocating human resources
- 5. Forecasting sales.

Nonetheless, the successful completion of the algorithm involves building, scaling and deploying the accurate models. the machine learning models require a large investment of time and technical acumen from highly adept and valuable data scientists. Moreover, the models must be rebuilt sporadically as the insights remain authentic despite the changes in data inputs. The process starts with the training of the example data with the corresponding correct labels in problems that follow supervised learning. For instance, the supervised learning algorithm when learning to classify handwritten digits makes use of numerous pictures of labels with the correct number represented by every image.

The next step in the process involves the algorithm learning about the images and their corresponding numbers followed by the classification of new images (without the labels) which are unknown by the machine. The more complex algorithms include the image classification to describe the pixel's brightness and combinations of pixels should be labeled. Supervised machine learning solves this problem by getting the computer by identifying patterns in the data, the machine can form heuristics. The elementary contrast between this and human learning is that machine learning is viewed through the lens of computer science as it runs on a computer. The target of supervised learning is the prediction as accurate as possible when given new instances where X is known and Y is unknown. In what follows we'll explore several of the most common in doing so.

Unsupervised machine learning calculations construe designs from a dataset without reference to known, or marked, results. Not at all like managed machine learning, unsupervised machine learning techniques can't be straightforwardly applied to a relapse or a characterization issue since you have no clue what the qualities for the yield information may be, making it inconceivable for you to prepare the calculation the manner in which you ordinarily would. Unsupervised learning can rather be utilized for finding the fundamental structure of the information. Unsupervised machine learning implies to reveal already obscure examples in information, yet more often than not these examples are poor approximations of what directed machine learning can accomplish. Also, since you don't have a clue what the results ought to be, it is extremely unlikely to decide how precise they are, making administered machine learning increasingly appropriate to true issues. The best time to utilize unsupervised machine learning is the point at which you don't have information on wanted results, such as deciding an objective market for an altogether new item that your business has never sold. Be that as it may, in the event that you are attempting to show signs of improvement comprehension of your current customer base, administered learning.

Anomaly detection can automatically discover unusual data points in your data set. This is useful in pinpointing fraudulent transactions, discovering faulty pieces of hardware, or identifying an outlier caused by a human error during data entry. Association mining recognizes sets of things that habitually happen together in your dataset. Retailers regularly use it for bin investigation, since it permits investigators to find products frequently bought simultaneously and grow increasingly powerful promoting and marketing procedures

WWW.IRJET.NET

Inactive variable models are generally utilized for information pre-handling, for example, decreasing the quantity of highlights in a dataset (dimensionality reduction) or breaking down the dataset into numerous parts. The examples you reveal with unsupervised machine learning techniques may likewise prove to be useful when executing regulated machine learning strategies later on. For instance, you may utilize an unsupervised strategy to perform cluster investigation on the information, at that point utilize the cluster that each column has a place with as an additional element in the administered learning model (see semi-directed machine learning). Another model is a misrepresentation detection model that utilizes peculiarity detection.

E-ISSN: 2395-0056

P-ISSN: 2395-0072

How would you locate the basic structure of a dataset? How would you condense it and gathering it most conveniently? How would you adequately speak to information in a packed arrangement? These are the objectives of unsupervised learning, which is classified "unsupervised" in light of the fact that you start with unlabeled information (there's no Y).

The two unsupervised learning errands we will investigate are clustering the information into bunches by closeness and decreasing dimensionality to pack the information while keeping up its structure and helpfulness. As opposed to supervised learning, it's not in every case simple to concoct measurements for how well an unsupervised learning calculation is doing. "Execution" is regularly emotional and area explicit by promoters while focusing on Facebook advertisements, show promotions, post office-based mail battles, and so forth.

Their white paper uncovers that they utilized centroid clustering and head part examination, the two of which are systems canvassed right now can envision how approaching these clusters is very helpful for sponsors who need to

- (1) Comprehend their current client base and
- (2) Utilize their advertisement spend adequately by focusing on potential new clients with pertinent socioeconomics.

#### II DETECTION OF MALICIOUS URLS

#### **2.1 URLS**

Each report Online has a one of a kind locations. This location is known as Uniform Resource Locator (URL). A few HTML/XHTML labels incorporate a URL property estimation, including hyperlinks, inline pictures, and structures. Every one of them utilize a similar linguistic structure to determine the area of a web asset, paying little mind to the sort or substance of that asset. That is the reason it is known a Uniform Resource Locator.

The URL contains the name of the convention expected to get to resource, just as resource name. The initial segment of a URL recognizes what convention to use as the essential access medium. The subsequent part recognizes the IP address or area name - and potentially sub space - where the asset is found.

URL protocols incorporate Hypertext Transfer Protocol (HTTP) and HTTP Secure for web assets, mail to for email addresses, FTP for records on a FILE Transfer Protocol (FTP) server, and telnet for a meeting to get to remote PCs. Most URL protocols are trailed by a colon and two forward slices; "mail to" is followed uniquely by a colon.

**URL Elements** 

A URL is made of up a few sections, every one of which offers data to the internet browser to help discover the page. It is simpler to gain proficiency with the pieces of a URL, in the event that you take a gander at the model URL given underneath, there are three key parts: the host address, the file path and the scheme. The accompanying area will talk about every one of them:

http://www.wikipedia.com/index.html

The Scheme

The scheme distinguishes the sort of convention and URL you are connecting to and therefore, how the asset ought to be recovered. For instance, most internet browsers use Hypertext Move Convention (HTTP) to pass data to speak with the web servers and this is the explanation a URL begins with http://.

WWW.IRJET.NET

E-ISSN: 2395-0056 P-ISSN: 2395-0072

#### The Host Address

The host address is the place a site can be found, either the IP address (four arrangements of numbers somewhere in the range of 0 and 255, for instance 68.178.157.132) or all the more commonly the area name for a site, for example, www.wikipedia.com. Note that "www" isn't entirely of the space name in spite of the fact that it is frequently utilized in the host address.

#### The File Path

The file path consistently starts with a forward slice character, and may comprise of at least one directory or organizer names. Every directory name is isolated by forward cut characters and the record way may end with a filename toward the end. Here index.htm is the filename which is accessible in html directory:

https://www.quora.com/html/index.htm

# Other Parts of the URL

Using certifications is a method for determining a username and secret key for a secret phrase secured some portion of a site. The qualifications precede the host address, and they are isolated from the host address by a @ sign. Note how the username is isolated from the secret phrase by a colon. The accompanying URL shows the username administrator and the secret word admin123:

# https://admin:admin123@quora.com/admin/index.htm

Another important data is Web Server Port Number. As a matter of course HTTP Server runs on port number 80. In any case, in the event that you are running a server on some other port number, at that point it very well may be given as follows, expecting server is running on port 8080:

# https://www.techipedia.com:8080/index.htm

Sr.No	Scheme & Description
1	http:// Hyper text transfer protocol(HTTP) is utilized to demand pages from Web servers and send them once more from Web servers to programs.
2	https:// Secure Hypertext Transfer Protocol (HTTPS) encodes the information sent between the program. Furthermore, the Internet server utilizing an advanced declaration.
3	ftp:// File Transfer Protocol is another strategy for transferring files Online. While HTTP is a parcel increasingly famous for survey Sites on account of its coordination with programs, FTP is still regularly utilized protocol to transfer huge files over the Internet and to transfer



WWW.IRJET.NET

source files to your Internet server. file:// Used to demonstrate that a file is on the nearby hard plate or a mutual catalog on a LAN.

E-ISSN: 2395-0056

P-ISSN: 2395-0072

table 2.1 schemes for using protocols

Fragment identifiers can be utilized after a filename to demonstrate a particular piece of the page that a program ought to go right away. Following is a guide to reach to the highest point of page html\_text\_links.htm.

https://www.wikipedia.com/html/html\_text\_links.htm an online #top

You can pass some data to the server utilizing URL. At the point when you utilize a structure on a site page, for example, a search structure or request structure, the program can add the data you supply to the URL to pass data from your program to the server as follows -

https://www.quora.com/cgi-bin/search.cgi?searchTerm=HTML

Here, searchTerm=HTML is passed to the server where search.cgi content is utilized to parse this passed data and make further move.

Absolute and Relative URLs

You may address a URL in one of the following two ways:

Absolute Α URL is the complete location asset For instance http://www.quora.com/html/html\_text\_links.htm

Relative – A relative URL shows where the asset is according to the present page. Given URL is added with the component to shape a complete URL. For instance/html/html\_text\_links.html

Reserved and Unsafe Characters

Reserved characters are those include a particular significance inside the URL. For instance, the slice character isolates components of a path name inside a URL. On the off chance that you have to remember a slice for a URL that isn't expected to be a component separator then you have to encode it as /:

Unsafe characters are those include no extraordinary significance inside the URL yet may have a unique importance in the context the URL is composed. For instance, twofold statements ("") delimit URL quality qualities in labels. In the event that you have to incorporate a twofold quote straightforwardly in a URL, you would most likely befuddle the program. Rather, you ought to encode the twofold quote to maintain a strategic distance from any conceivable clash.

#### 2.2 Problem statement

Our perception of understanding the given data set has been in the view of detecting the malicious urls based on various machine learning algorithms, also deploying them in platforms as a backend application.

Volume: 07 Issue: 04 | Apr 2020

WWW.IRJET.NET

E-ISSN: 2395-0056 P-ISSN: 2395-0072

### 2.3 OBJECTIVE OF CASE STUDY

The World Wide Web underpins a wide scope of crimes, for example, spam-publicized internet business, monetary misrepresentation and malware scattering. In spite of the fact that the exact inspirations driving these plans may contrast, the shared factor lies in the way that clueless clients visit their destinations. These visits can be driven by email, web list items or connections from other web pages. In all cases, in any case, the client is required to make some move, for example, tapping on an ideal Uniform Resource Locator (URL).

So as to distinguish these malevolent destinations, the web security network has created boycotting administrations. These boycotts are thus developed by a variety of systems including manual announcing, honeypots, and web crawlers joined with webpage examination heuristics. Unavoidably, numerous malevolent locales are not boycotted either in light of the fact that they are excessively later or were never or erroneously assessed. We address the detection of malicious URLs as a binary classification problem and study the performance of several well-known classifiers, Decision Trees, Random Forest and k-Nearest neighbors. Besides, we received an open dataset involving 2.4 million URLs (occasions) and 3.2 million highlights.

# 2.3.1 What is a Malicious URL?

A malicious URL is a connection made to advance tricks, assaults and cheats. By tapping on a contaminated URL, you can download a malware or a Trojan that can take your gadgets, or you can be convinced to give touchy data on a phony site. The most widely recognized tricks with malicious URLs include spam and phishing. Phishing is a sort of misrepresentation utilized by lawbreakers who attempt to trick casualties by imitating notable and confided in associations or individuals. It implies that you may get a malicious URL inside an email from a companion if his email account has been undermined or if the criminal is attempting to delude you by **spoof**ing your companion's name and address.

Malicious connections may likewise be covered up in as far as anyone knows safe download interfaces and may spread rapidly through the sharing of documents and messages in sharing systems. Much the same as with messages, sites can likewise be undermined, which can lead clients to tap on malicious URLs and give touchy data legitimately to fraudsters.

# III Exploratory Data Analysis - Research Methodology.

EDA is a marvel under data analysis utilized for increasing a superior comprehension of data angles like:

- fundamental highlights of data
- factors and connections that hold between them
- recognizing which factors are significant for our concern We will take a gander at different exploratory data analysis techniques like:

# 3.1 Descriptive Statistics

Descriptive statistics is a useful method to comprehend qualities of your information and to get a fast synopsis of it. Pandas in python give an intriguing strategy describe (). The describe work applies fundamental factual calculations on the dataset like extraordinary qualities, tally of information focuses standard deviation and so on.

Any missing worth or Nan esteem is consequently skipped. describe () work gives a decent image of circulation of information. Descriptive statistics includes abridging and sorting out the information so they can be effortlessly comprehended. Descriptive statistics, in contrast to inferential statistics, tries to describe the information, however don't endeavor to make surmising from the example to the entire populace. Here, we normally describe the information in an example. This for the most part implies that descriptive statistics, in contrast to inferential statistics, isn't created based on likelihood hypothesis.

E-ISSN: 2395-0056 P-ISSN: 2395-0072

#### **3.1.1 HEAT MAP**

Sea born is an open source, BSD-licensed Python library giving elevated level Programming interface to envisioning the information utilizing Python programming language. The heat map is a method for speaking to the information in a 2dimensional structure.

The information esteems are spoken to as hues in the chart. The objective of the heat map is to give a shaded visual outline of data. At first, when we get the information, rather than applying extravagant calculations and making a few expectations, we first attempt to peruse and comprehend the information by applying measurable procedures.

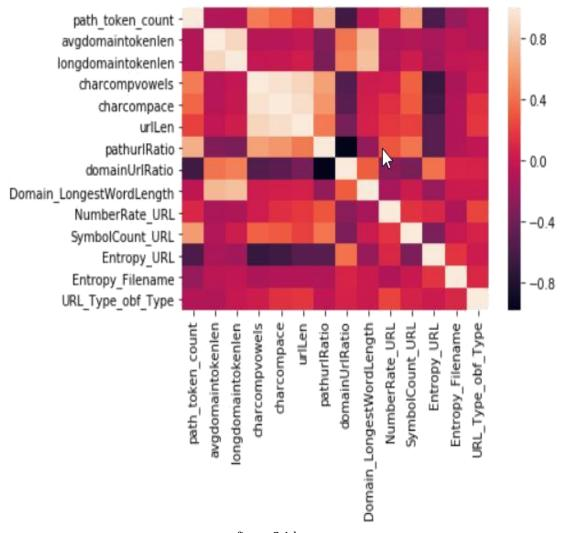


figure 3.1 heat map

NEGATIVE CORRELATED: Pathtokencount and avgdomaintokenlen - highly negative correlated Domainurlratio and pathurlratio - moderately negative

POSITIVE CORRELATED: Urllen and charcompace - highly positive correlated

#### 3.2 DISTPLOT:

The distribution plot is reasonable for looking at run and for distribution of gatherings of information. Information ought to be numerical. Information is as worth focuses along a hub. It deftly plots a univariate distribution of perceptions. The function joins the matplot hist function (with the programmed computation of a

decent default container size) with the seaborn kdeplot() and rugplot() functions. It can likewise fit scipy. Details distributions and plot the evaluated PDF over information. Histogram is noted on the line of seaborn. This can be appeared in a wide range of varieties. We use seaborn in mix with matplotlib, the Python plotting module.

A distplot plots a univariate distribution of perceptions. The distplot() function consolidates the matplotlib hist function with the seaborn kdeplot() and rugplot() functions. Kernel Density Estimation (KDE) is an approach to assess the likelihood density function of a ceaseless random variable. It is utilized for non-parametric investigation. Setting the hist banner to Bogus in distplot will yield the kernel density estimation plot.



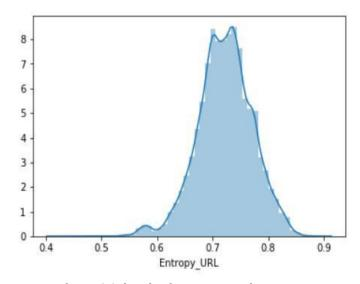


figure 3.2 distplot for entropy\_url

Observation: There is a clear bell shape that can be observed in the obtained graph. This means the feature can be considered as one of the input. The bell shape observation is to be followed for selecting necessary inputs.

sns.distplot(df['Domain\_LongestWordLength'])

<matplotlib.axes.\_subplots.AxesSubplot at 0x19b02b40828>

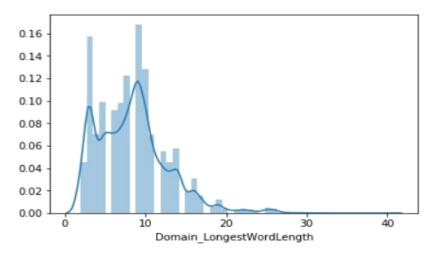


figure 3.3 distplot for Domain\_LongestWordLength

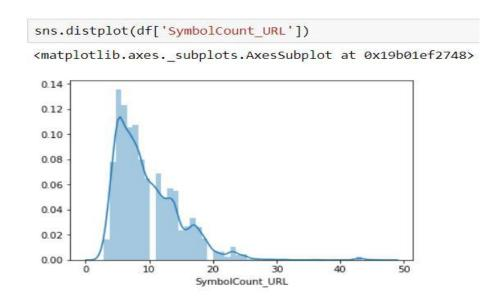


figure 3.4 distplot for symbolcount\_ur

E-ISSN: 2395-0056 P-ISSN: 2395-0072

# table for criteria.[table 3.1]

STATISTIC	CRITERION
R-Squared	Higher the better (> 0.70)
Adj R-Squared	Higher the better
F-Statistic	Higher the better
Std. Error	Closer to zero the better
t-statistic	Should be greater 1.96 for p-value to be less than 0.05
AIC	
	Lower the better
BIC	Lower the better
Mallows cp	Should be close to the number of predictors in model
	Lower the better
MAPE (Mean absolute percentage error)	
MSE (Mean squared error)	Lower the better
Min_Max Accuracy => mean (min (actual, predicted)/max (actual, predicted))	

E-ISSN: 2395-0056 P-ISSN: 2395-0072

# A=df["avgdomaintokenlen"]

import statsmodels.api as sm
model1=sm.OLS(y,A).fit()

# model1.summary()

# **OLS Regression Results**

Dep. Variable: path\_token\_count R-squared: 0.691

Model: OLS Adj. R-squared: 0.691

Method: Least Squares F-statistic: 8.204e+04

Date: Sun, 06 Oct 2019 Prob (F-statistic): 0.00

Time: 10:58:22 Log-Likelihood: -1.1478e+05

No. Observations: 36707 AIC: 2.296e+05

**Df Residuals:** 36706 **BIC:** 2.296e+05

Df Model: 1

Covariance Type: nonrobust

coef std err t P>|t| [0.025 0.975]

avgdomaintokenlen 1.4332 0.005 286.428 0.000 1.423 1.443

Omnibus: 2405.693 Durbin-Watson: 0.877

Prob(Omnibus): 0.000 Jarque-Bera (JB): 11603.864

**Skew:** 0.066 **Prob(JB):** 0.00

Kurtosis: 5.751 Cond. No. 1.00

Figure 3.5 avgdomaintokenlen summary

E-ISSN: 2395-0056

P-ISSN: 2395-0072

#### IV ALGORITHMS AND RESULTS

#### 4.1 CLASSIFICATION ALGORITHMS

In machine learning and insights, classification is an administered learning approach in which the PC program gains from information input given to it and then uses this learning to order new perception. This informational index may essentially be bi-class (like distinguishing whether the individual is male or female or that the mail is spam or non-spam) or it might be multi-class as well. A few instances of characterization issues are: discourse acknowledgment, handwriting acknowledgment, bio metric recognizable proof, archive arrangement and so forth. Types of classification Algorithms:

- Linear Classifiers: Regression, Naïve Bayes
- Nearest Neighbour
- Support Vector Machines
- Boosted Trees
- Decision Trees
- Random Forest
- Neural Networks

#### 4.2 ACCURACY OF ALGORITHMS

The standard mistake of the gauge is a proportion of the accuracy of forecasts. You simply measure the number of correct predictions your classifier makes, divide by The total number of test examples, and the result is the accuracy of your classifier.

# **4.3RMSE**

The RMSE is the square root of the change of the residuals. It do shows the total of the model to the information how close the watched information focuses are to the model's anticipated qualities. The root-mean-square deviation or root-mean-square error is an every now and again utilized proportion of the contrasts between values anticipated by a model or an estimator and the qualities watched. Root Mean Square Error (RMSE) is the standard deviation of the residuals (expectation errors).

# 4.4 RESULTS

#### **DECISION TREE**

Decision tree manufactures order or regression models as a tree structure. It separates an informational collection into littler and littler subsets while simultaneously a related decision tree is gradually evolved. The conclusive outcome is a tree with decision nodes and leaf nodes.

A decision node has at least two branches and a leaf hub speaks to a grouping or decision. The highest decision hub in a tree which compares to the best indicator called root node. Decision trees can handle both downright and numerical information.

In computer science, Decision tree learning uses a decision tree to go from observations about an item to conclusions about the item's target value. It is one of the predictive modeling approaches utilized in statistics, information mining and machine learning. Decision Trees are a sort of Supervised Machine Learning (that is you clarify what the info is and what the comparing

yield is in the preparation information) where the information is constantly part as per a specific parameter. The tree can be clarified by two substances, to be specific decision nodes and leaves.

Accuracy obtained: 99.93%

max\_features=None, max\_leaf\_nodes=None,
min\_impurity\_decrease=0.0, min\_impurity\_split=None,
min\_samples\_leaf=1, min\_samples\_split=2,
min\_weight\_fraction\_leaf=0.0, presort=False, random\_state=None,
splitter='best')

Figure 4.1 decision tree

Accuracy

# Accuracy score of test data and train data

```
from sklearn.metrics import accuracy_score, recall_score, roc_auc_score,confusion_matrix
print("\nAccuracy score:%f"%(accuracy_score(y_test,y_pred)*100))
```

Accuracy score:99.931899

figure 4.2 Accuracy of algorithm

#### RANDOM FOREST CLASSIFIER:

Random forests or random decision forests are a troupe learning strategy for characterization, regression and different errands, that work by developing a huge number of decision trees at preparing time and yielding the class that is the method of the classes (grouping) or mean forecast (regression) of the individual trees. Random decision forests right for decision trees' propensity for over fitting to their preparation set. Random Woodland Classifier is troupe calculation. In next a couple of posts we will investigate such calculations. Ensembled calculations are those which joins more than one calculations of same or distinctive kind for classifying objects. For instance, running expectation over Naive Bayes, SVM and Decision Tree and then taking decision in favor of conclusive thought of class for test object.

Accuracy obtained: 57%

#### K-NEAREST NEIGHBOURS CLASSIFIER:

The k-nearest-neighbors algorithm is an arrangement algorithm, and it is supervised: it takes a lot of marked focuses and uses them to figure out how to name different focuses. To name another point, it looks at the marked focuses nearest to that new point (those are its nearest neighbors), and has those neighbors vote, so whichever name the vast majority of the neighbors have is the name for the new point (the "k" is the quantity of neighbors it checks). K-Nearest Neighbors is one of the most fundamental yet basic order algorithms in Machine Learning. It has a place with the supervised learning space and finds exceptional application in design acknowledgment, information mining and interruption location.

It is generally expendable, all things considered, situations since it is non-parametric, meaning, it doesn't make any hidden presumptions about the distribution of information (rather than different algorithms, for example, GMM, which expect a Gaussian distribution of the given information).

Accuracy obtained: 86%

S.NO	ALGORITHM	ACCURACY
1.	DECISION TREE	99.93%
2.	KNN	86%
3.	RFC	57%

table 4.1 table of acuuracies

#### V. CONCLUSION AND FUTURE SCOPE

In particular, we portrayed the capabilities and a methodology for classifying the given the list of capabilities for pernicious URL location. At the point when customary strategy miss the mark in recognizing the new noxious URLs all alone, our proposed technique can be expanded with it and is relied upon to give improved outcomes. Here right now, proposed the list of capabilities which can ready to arrange the URLs. The Future work is to tweaking the machine learning algorithm that will create the better outcome by using the given list of capabilities. Adding to that the open inquiry is the manner by which we can handle the tremendous number of URLs whose highlights set will develop after some time. Certain endeavors must be made toward that path in order to concoct the more hearty list of capabilities which can change concerning the advancing changes.

#### VI. ACKNOWLEDGEMENT

Apart from our effort, the success of this research largely depends on the encouragement and guidance of many others. We take this opportunity to express our gratitude to the people who have helped us in the successful completion of this project. We would like to thank respected Prof. N. Siva Prasad, Pro Vice Chancellor, GITAM, Hyderabad and Prof. N. Seetharamaiah, Principal, (GITAM, School of technology), Hyderabad. We would like to thank respected Dr. K. Manjunathachari, Head of the

organized and well-stacked till the end.

WWW.IRJET.NET

Department of Electrical, Electronics and Communication Engineering for giving us such a wonderful opportunity to expand our knowledge for not only our own branch but interdisciplinary projects as well. We would like to thank our faculty guide Mr.K. Madhukar who helped us to make this project a successful accomplishment. Also our faculty guide Mr.G. Prakash for his constant encouragement and support. Finally, we would like to thank our friends who helped us to make our work more

E-ISSN: 2395-0056

P-ISSN: 2395-0072

# VII. REFERENCES

- 1. Fundamentals of Machine Learning for Predictive Data Analytics by Brian Mac.
- 2. Programming Collective Intelligence by Toby Segaran.
- 3. Baldi, P. and Brunak, S. (2002). Bioinformatics: A Machine Learning Approach. Cambridge, MA: MIT
- 4. Image courtesy: simply learn and jupytor
- 5. An enhanced phishing email detection model