

Computerized Video Surveillance Gadget for Pedestrian Crossing the Use of Digital Image Processing

Rafa Avvamma¹, Anush Kumar², Dasha³, Santhosh M⁴, Sudesh Rao⁵

¹⁻⁴Dept of CSE, Srinivas School of Engineering, Mangalore. Karnataka, India ⁵Dept of CSE, Srinivas School of Engineering, Mangalore. Karnataka, India ***

Abstract - This task is in particular assist to the physically challenged human beings. It is less complicated for the pedestrian to go the road with the assist of automatic video surveillance. As regular with the Indian roadway business enterprise it is decided to minimum 1.8m (width) × 2.2m (top) is allocated for walking region. 1800mm width is reserved for wheelchair movement in pedestrian. Detection of moving devices in a stable region needs the excessive protection diploma. Image processing segmentation set of rules performs a critical position to tune the shifting item within the fixed pedestrian crossing which can help the physically challenged human beings or the aged person. Diverse morphological filtering operations beautify the fine of segmenting the moving character inside the video. In this method employs histogram of gaussian detection and item detection is accomplished. This work helps the bodily challenged to go the pedestrian in a safe way and facilitates for self-reliant motors.

Key Words: Pedestrian Crossing, SVM Classification, Video Surveillance, Image Processing, Morphological Operations

1. INTRODUCTION

ATM system, public places, industries, bank, educational institution, hospitals, traffic signal are inserted by using surveillance digicam. The three-fundamental aspect of the scene are static background, moving objects, look of static and dynamic components of the scene and shifting gadgets. Human video surveillance is a more time consuming. Therefore, machine must investigate the video and extract the necessary data for similarly application. Many soft computing algorithms have the potential to automatically locate various items along with person, automobile, animals, and device and many others. Examine or observe a particular place for business and protection -purpose is known as video surveillance. Helping physically challenged people and elders to cross the road is the main aim of this system. The importance of Video surveillance is applied in many fields like missile tracking, security purpose, medical laparoscopy, moving robot design during the building crash, road and forest accident prevention etc. Object monitoring is the principle sequence used for the video surveillance machine. Figure 1 explains the overall block diagram of the video surveillance approach. The significant method applied for object monitoring are frame difference method, optical flow method and historical past subtraction techniques. It is difficult to use optical float method in a real time software. The various diverse strategies, heritage subtraction

approach is popularly green approach decided on for the paintings.

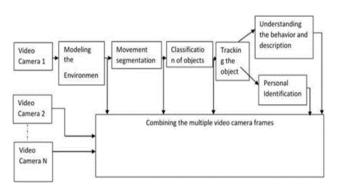


Figure 1. Video surveillance general framework.

This have a look at contributes algorithms for monitoring pedestrian crossings and identifies the human or vehicle and different items. The activities are analyzed using picture processing techniques for segmentation and behavior detection. To display this a couple of video cameras are set up and data are collected. This device will work for computerized vehicle, and to prevent injuries for different motors.

2. Materials and Methods

The studies describe a zebra crossing detection machine for working an intelligent automobile. This work adapts a morphological filter out observed with the aid of horizontal projection to extract zebra crossing regions. Then selfsimilarity popularity technique is hired to section the zebra crossing place. This work achieves an accuracy of 98.5%. however, this system, fails to display the traffic signal and it manage operations. The common time taken to capture one frame is about 57.24 Ms. the road scene segmentation process has evolved using convolution neural community. This CNN extracts the road scene from the 3D scene. The evolved set of rules generates skilled labels from well-known picture data set. From the educated labels, the real time road scenes can be as compared and analyzed to understand the road photographs. This work combines online snap shots with offline images. Compared to the baseline picture evaluation strategies, there is a 7% improvement of accuracy within the noisy photograph.

The recent work for car based cellular -mapping gadget for automated pedestrian crossing. The prepossessing strategies



includes projection filtering, monocular imaginative and prescient and contour data evaluation. This device profits high recall price, robustness and precision. The given model can be running in the one-of-a-kind scenario and light conditions. SVM gadget studying algorithm is uses to avoid false identity. Identity of pedestrians has been carried out inside the work via combining movement records with photograph depth information. The detector hired with Adaboost neural network algorithm to detect a on foot individual as well as motion performing information. This study works efficaciously, even inside the low-resolution images including rain or snow environments. For preprocessing, it utilizes a simple rectangular filter with minimum extraction time of 0.25Ms to address 360 × 240 picture length.

A unique method for detecting the pedestrian with the aid of -combing HoG and optical go with the flow technique. Caltech and ETHZ pedestrian benchmark pictures are carried out for analysis and offer low false high-quality prices. This computerized pedestrian detection system also offers low common pass over rates ranges.

3. Existing work

A part of the existing work became committed to accumulate applicable movies of pedestrians crossing near the zebra crossings. This work investigates the features of pedestrian detection and conduct analysis. The conduct evaluation includes, eye gaze, face expression, pose, frame motion and hand actions. Advance gadget studying techniques are used to clear up these duties. Determine explains the paintings glide of current approach.

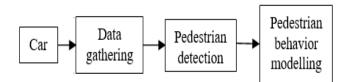


Figure 2. Block diagram of the existing work.

4. Methodology

The proposed paintings collect the statistics from video and separates into distinct frames. For each frame the back floor may be subtracted from fore ground extraction and compares the foreground for each body. Histogram of gradient technique is beneficial to create the histogram of different gadgets for extraordinary gradients. The extracted foreground gadgets are labeled the usage of both guide vector system and Kande algorithm using laptop imaginative and prescient. The categorized items based totally on sports it is tracked for distinct velocity or pace. One of the efficient methods useful for item -identification is histogram of orientated gradients (HoG). The usage of this local object identity and form has been expected using histogram. First of all, the focused and horizontal gradients are diagnosed without smoothing. Then the significance and gradients are computed.

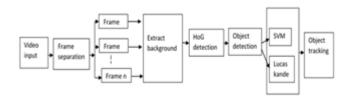


Figure 3. Block diagram of the proposed work.

4.1 Feature extraction

Features are extracted as sub windows of a sample image. The base size of sub image is kept as 24×24 . Four features are scaled and shifted in all possible combinations. Figure 3 represent the four different feature blocks.

4.2 Algorithmic Steps of Feature Learning

- Study a single simpler classifier.
- Approximately classify the data.
- Observe where it makes errors.

• Reweight the facts so that the inputs wherein we made errors get better weight in the gaining knowledge of techniques.

Learn a multiple classifier on weighted data until We learn T simple classifier.

5. CONCLUSION

On this work, pedestrian stroll detection device is done through a couple of classifiers and the detection rates are possible with some of the existing strategies so far in terms of both performance and walking time. The monitoring technique is chargeable for monitoring the human sports with the aid of extraordinary functions. Histogram of gradient technique is used for object monitoring collectively with its boom in speed. Because of this the approach may be used for several programs that involve object monitoring.

REFERENCES

- Wang C, Zhao C, Wang H. Self_-Similarity Based Zebra Crossing Detection for Intelligent Vehicle. The Open Automation and Control Systems Journal. 2015; 7:974-86. https://doi.org/10.2174/1874444301507010974
- [2] Ramzan H, Fatima B, Shahid AR, Ziauddin S, Safi AA. Intelligent pedestrian detection using optical flow and HOG. (IJACSA) International Journal of Advanced Computer Science and Applications. 2016; 7(9):408-17. https://doi.org/10.14569/IJACSA.2016.070955



- [3] Koester D, Lunt B, Stiefelhagen R. Zebra crossing detection from aerial imagery across countries. Springer International Publishing Switzerland. 2016; p. 1-8. https://doi.org/10.1007/978-3-319-41267-2_5
- [4] Detection and intention prediction of pedestrians in zebra crossings. Available from: http://hh.divaportal.org/smash/record.jsf?pid=diva2%3A
 1246982&ds wid=1546940660347.Date accessed

BIOGRAPHIES



Rafa Avvamma is a final year student in computer science department in SSE, Mangalore.



Anush Kumar is a final year student in computer science department in SSE, Mangalore.



Dasha is a final year student in computer science department in SSE, Mangalore.



Santhosh M is a final year student in computer science department in SSE, Mangalore.



Sudesh Rao is a asst. professor in SSE Mangalore. He has 5 years of experience in computer science department in SSE, Mangalore.