International Research Journal of Engineering and Technology (IRJET)

www.irjet.net

ADVANCED IOT BASED PATIENT MONITORING SYSTEM

A.N.V.Manjunath¹, B.Mahesh², P.Avinash³, T.Murali⁴, M.Baji Babu⁵

1,2,3,4UG Scholar, Dept. of Electronics & Communication Engg., Godavari Institute of Engineering & Technology, Rajahmundry, A.P, India

⁵Assistant Professor, Dept. of Electronics & Communication Engg., Godavari Institute of Engineering Technology, Rajahmundry, A.P, India

Abstract -Patient monitoring systems has become a vital requirement in medication purposes. The patient requires a constant observation which a human can perform continuously. Also with the support of the Modern health monitoring devices errors can be reduced while monitoring the patients in ICU, Coma stages. This encourages to us catch more information from more places, guaranteeing more methods for expanding productivity and improving a system in the domain of Internet of things(IOT). The main aim of this project is to screen the Heart Beat, Body Movement and Body Temperature of the patient and show the equivalent to the doctor. The Heart beat sensor, Temperature sensor and the accelerometer sensor together connected to the micro controller Arduino constantly verify the condition of patient. The result is locally seen by the medication staff through the LCD Display where the readings of patient are shown. The result is even displayed on the Blynk application through the WIFI Module Node MCU

Key Words: Arduino Micro controller, NodeMcu, Blynk application.

1.INTRODUCTION

In the recent years of technology Internet of Things has brought an eventual growth in the approach of the modern procedures. Internet of Things can be used in monitoring patients health. The metabolism in patients health like temperature, body moment and heartbeat are monitored using IoT. In this paper sensors is used to monitor patients heart rate, body movement, body temperature. The phenomena of Photoletysmograph is used in order to detect the rate of flow of blood. The sensor works by projecting the Infrared radiations through the finger it detects the flow of blood in the body. Accelerometer uses the procedure of Micro-ElectroMechanical Systems (MEMS) is the procedure through which the Accelerometer functions. It is an electromechanical device that measures both static and dynamic accelerations of the body. The temperature detected by the sensor thereafter generates an output in the form of electrical signal and is fed to thermocouple or Resistance Temperature Detectors. The voltage difference is recorded and amplified then the analogue signal is generated by the device and is fed to the output.

2. RELATED WORK

Since medication is the most important factor to save human life from various problems such as contagious diseases, coma a deep study of this research is required. So, a great work has been done to deal with these problems.

e-ISSN: 2395-0056

p-ISSN: 2395-0072

- ➤ According to proposed method of Ray et al Home Health Hub Internet of Things (H3IoT)(2014), A Patient's Health is an essential part of social life and it has become important to give significance to health related issues in which digitization can support the monitoring patients through IOT but due to variability of digitization it is not taken care to full extent
- As per the research of Samir V. Zanjala, Girish. R. Talmaleb, Medicine Reminder and Monitoring System for Secure Health Using IOT. International Conference on Information Security & Privacy (2015), Nagpur, In modern society, occupied life has caused individuals to overlook numerous things in everyday life. The old individuals and the individuals survivors of serious problem who need to take the prescriptions convenient without missing are experiencing disease, which is overlooking things in their every day schedule.
- According to Kliem et al Security and communication architecture for networked medical devices in mobility aware e health environments (2012), Tele-medication idea is cost productive and is a self-governing observing process, the reasonable and made sure about clinical information can be moved with various gadgets with consideration towards security and protection issue. Crisis circumstances need on the vacillate organize reconciliation and information transmission fluctuating from spaces like patients home, clinical practices, ambulances and medical clinics.
- Anzanpour, Amir-Mohammad RahmaniPasi Liljeberg Hannu Tenhunen Department of Information Technology, University of Turku, Finland Early warning score (EWS) is an approach to detect deterioration of a patient. It depends on a reality that there are a few changes in the physiological parameters earlier a clinical weakening of a patient. As of now, EWS methodology is generally utilized for emergency clinic cases and is performed in a manual paper-based style. In this paper a mechanized EWS well being observing framework is proposed to screen indispensable signs and prevent well being affected for in-home patients utilizing Internet-of-Things (IoT) advances.

© 2020, IRJET | Impact Factor value: 7.529 | ISO 9001:2008 Certified Journal | Page 5097

www.irjet.net p-ISSN: 2395-0072

e-ISSN: 2395-0056

Volume: 07 Issue: 04 | Apr 2020

3. PROPOSED MODEL

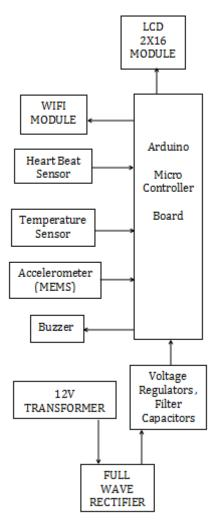


Fig-1 Block diagram

Initially the current supply is fed to the 12 v step down transformer in order to reduce the input current fed to the devices. Then the current is given to the Full wave rectifier it rectifies the input current. Then later the voltage regulator regulates input current and provides the supply necessary for the device such as Micro controller. Arduino takes 12v input and the three sensors including the ESP8266 WIFI Module takes around 5v of current. The buzzer is connected to the Arduino. After dumping the code for sensors in the Arduino board the sensors are interfaced with the Arduino. Then later the the node mcu packages are installed in the Arduino software. The code for the WIFI Module is fetch to the Node Mcu.

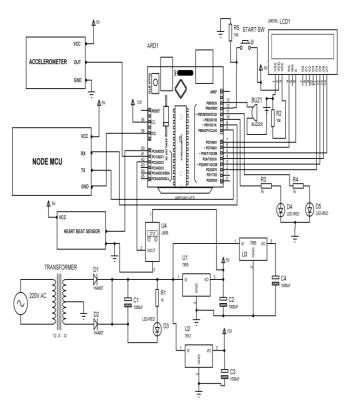


Fig - 2 Pin Diagram

The device activates whenever the finger is inserted to the heartbeat sensor. Initially the switch must be kept on to display the readings. After taking 5 to 10 pulses the heartbeat of the person is shown. When there exists a contact to the temperature sensor the amount of temperature in the body is shown. Whenever there is a moment in the body like tilting and slipping, the accelerometer works and there occurs a beep sound through buzzer. As soon as when the above parameters are notified the buzzer gives a beep sound continuously as an indication of danger and they can be immediately cured. The above scenario can be monitored locally. The productive usage of this paper is that the patient's health can be even monitored globally. The reading in the Arduino is immediately sent to the Node Mcu. The Node Mcu is connected to an application called Blynk. The Blynk is an application where the every patient is provided with a unique auth token. The problems by which the patient suffers is shown in it. The readings are immediately given to the Wifi Module through Internet. The Doctors can monitor the status of the patient where ever they are with no errors.

4. PROPOSED MODEL

Implementation of the proposed "Advanced IOT Based Patient Monitoring System" is analyzed and evaluated with on-board display. The local readings on LCD display and global monitoring through Blynk application are observed and are as follows. The below are the readings uploaded by executing the device.

International Research Journal of Engineering and Technology (IRJET)

Volume: 07 Issue: 04 | Apr 2020 www.irjet.net p-ISSN: 2395-0072

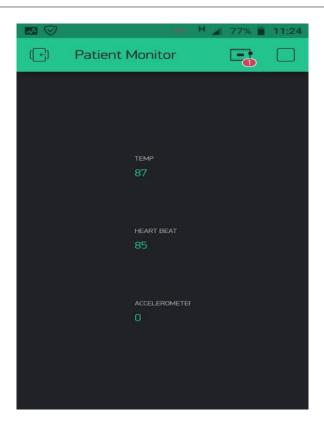


Fig-3 Blynk application

The below shown figure is the display of hardware interfacing where the locally monitored scenario is observed in which LCD has its role. The sensors are interfaced with the arduino and the output of the accelerometer is observed as 'body moment detected'. It is the important phase , whenever the body moment is detected the piezo buzzer connected to the Arduino comes into play and starts giving a beep sound.




Fig-4 LCD Display

5. FUTURE ENHANCEMENT

Further enhancements can be done by adding a GPS module in IOT patient monitoring using Arduino Uno and WiFi module project. This GPS module will find out the position or the location of the patient using the longitude and latitude

received. Then it will send this location to the cloud that is the IOT using the Wi-Fi module. Then doctors can find out the position of the patient in case they have to take some preventive action and it also be done by maintaining a huge server like Amazon web Services so that many patients can be monitored at the same time and even may other health monitoring sensors can be interface

e-ISSN: 2395-0056

6. CONCLUSION

The paper has the project "Advanced IOT Based Patient Monitoring System" has been successfully designed and tested. In this implementation we have used Internet of things with sensors Interfacing. It is developed with integration of all hardware components. Existence of every module has been examined out and placed carefully thus contributing to the best working of the unit. Secondly, with the benefit of expanding technology using highly advanced WIFI Module Node Mcu the project has been successfully implemented.

REFERENCES

- [1] An IoT based monitoring system R.KumarPG ScholarDepartment of Electronics and Communication EngineeringKalasalingam University Tamilnadu, India.
- [2] IoT Based monitoring system Dr.M.Pallikonda Rajasekaran Professor/IEEE Member Department of Electronics and Communication Engineering Kalasalingam University Tamilnadu, India.
- [3] Z.Zhiao, Chnaowei, z. Nakdahira, "Healthcare application based on Internet of Things", Proc. IEET Int. ConfE. on. Technology.
- [4] A. Dohr, R. Modre-Osprian, M. Drobics, D. Hayn, G.Schreier, "The Internet of Things for Ambient Assisted Living", Seventh International Conference on Information Technology.
- [5] Jnaid Mohammed, Abhinav Thakral, Adrian Filip Ocneanu, Colin Jones, Chung-Horng Lung, Andy Adler," Internet of Things: Remote Patient Monitoring Using Web Services and Cloud Computing", 2014 IEEE International Conference on Internet of Things (iThings 2014), Green Computing, Communications.
- [6] Ghosh, A. M., Halder, D., & Hossain, S. K. A. (2016). Remote health monitoring system through IoT. Paper presented at the 2016 5th International Conference on Informatics, Electronics and Vision.
- [7] Subhas Chandra Mukhopadhyay," Wearable Sensors for Human ActivityMonitoring: A Review", IEEE Sensors Iournal.
- 8] Mohammad S. Jassas, Abdullah A. Qasem, Qusay H. Mahmoud," A Smart System Connecting e-Health Sensors and the Cloud A Smart System Connecting e-Health Sensors and the Cloud" Proceeding of the IEEE 28th Canadian Conference on Electrical and Computer Engineering.