

Review Paper on Big Data Analytics

Pranav B*1, Dr. Chethana Murthy²

¹Student, Dept. of Information Science and Engineering, RV College of Engineering, Bengaluru, India ²Professor, Dept. of Information Science and Engineering, RV College of Engineering, Bengaluru, India ***______

Abstract – In the era of information, the obtainability of enormous amounts usable datasets has help to make it verv easy for the decision makers. Big data is extremely challenging to pursue Using standard methods and techniques as big data applies not only to massive but also high-performance datasets. Due to the sudden spurt in growth of such large data, solutions for handling and extraction. It is necessary to study and provide value from the valuable and key datasets. In addition, people who take decisions must derive useful information from these diverse and constantly shifting information, ranging anywhere between everyday sales to consumer experiences.

Such valuable insights can only be provided with the help of data analytics, this is a progressive application of Big Data analytics methodologies. This paper main goal is to analyze a few of the various methods and contemporary resources available that can be implemented to big data, and the benefits provided by applying data analytics throughout different comparison domains as well as the potential using predictive analytics in these domains.

Key Words: Big data management, Big data, Analytics, **Analyzing Technique**

1. INTRODUCTION

Try Imagining a world in the absence of data storage; an environment where any information of an individual or entity, every operation done, or anything that can be registered, is lost immediately upon use. Consequently, organizations will indeed lose the opportunity to obtain valuable knowledge, generate insights and conduct in depth analyses. Any data such as shopping records, medical records, name of customers, etc. has become an essential commodity in todays world. Data has become a building block in constructing good foundation in any of the large companies today.

In the present world with the advent of the internet the world is provided with an abundancy of data which has been gathered from millions of websites that are available. Due to this the need for data storage has become ever growing and has been escalating exponentially. Nowadays extremely large amounts of data is generated every second that add up to terabytes of data, and these large amounts of data need to properly processed as well as evaluated to gain information. The data storage has become very cheap and efficient and hence companies try getting as much data as they can possibly get.

The size, diverse range, and drastic advances of the current data demands a novel techniques, storage and analysis. These vast sizes of data have to be processed in the correct steps and the accurate knowledge should be retrieved.

What would make analytics Big Data Analytics? The data size that defines data as Big data has increased. In 1975 first attendees Conferences of the VLDB were concerned about dealing of the millions of U.S. census data points. The Big data analytics is a kind of method of Inspection of large datasets includes a large variety of data types.

This paper 's purpose is made sure to include a complete overview of the literature existing on this topic. Consequently, even few of the different and unique tools used are discussed, approaches, as well as innovations that can be implemented are explored, and their implementations and also the opportunities are represented.

1.1 Introduction to Big data analytics

Recently the popular term "Big Data" is being extended to databases that become so vast and are difficult to use conventional database management systems to work with. these data sets whose scale goes beyond the capabilities of widely available computing devices and storage facilities to record, store, handle and process data in an acceptable time.

Big data magnitudes are growing drastically, that range anywhere between just few tera-bytes (TB) to several hundred petabytes (PB) of large data in a single place. However some of the big data-related challenges involve recording, saving, scanning, sharing, reporting, and analyzing. In the present day, businesses analyze vast quantities of extremely structured data to uncover information they have not learned before.

Big data is therefore the place where advanced analytical analysis is performed on big data sets. But, the greater the data collection, the tougher it is to handle

Through this section, we'll begin by describing the attributes and importance of big data. Business advantages will, of course, typically be obtained by processing of very large and extremely complex data that demand real-time time technologies, but doing so contributes to various requirement intended for modern data structures, computational tools, and techniques.

This section will therefore give more information on the various tools and techniques, in specific, beginning with both the storage and processing, after which shifting on to big data analytics processing.

2. CHARACTERISTICS OF BIG DATA

In the year 2001, Doug Laney, Gartner analyst, listed Big Data's 3 'V's -Variety, Velocity and Volume. Isolated enough, these features would be enough to learn what big data is.

Its name Big Data itself has to do with a size that's extremely high. size is one of the major factor in assessing value from the given data. It also depends on the volume is another factor whether the data can actually be measured as a Big Data. Therefore, 'Size' is also another one attribute that needs to be taken into account.

Variability applies to both organized and unstructured, heterogeneous sources and the existence of results. through early days, excel sheets and the companies databases were the only data points that could be used, that most of the applications considered. In analytics applications, data come in various forms such as email transactions, photos taken , videos captured, surveillance systems, mp3 formats, etc. are also being considered.

Velocity basically refers to the rate over which real-time data is being produced. It requires, in a wider context, the pace of transition, connecting incoming data sets at differing speeds, and bursts of operation.

2.1 Tools and Methods Used

With technological advancement and growing volumes of data streaming in and out of organisations on a daily basis, need for quicker and more effective ways to process these data has grown. It's no longer enough to have stacks of information on hand to make effective decisions in a timely manner.

These data sets are no longer readily analysable using conventional methods and infrastructures for data collection and analysis. Consequently, a need for modern technologies and approaches that are advanced in this area, parallel to this the infrastructure needed to store and handle these sets of data. With the advent of large data it has an impact about everything from the information as well as its compilation, to the analysis, takes it to concluding decisions taken

B-DAD system, this integrates the techniques also approaches into the process of decision making, has also been proposed.

The framework structures the various tools for different storage, management and chandelling of the large data, data

analysis techniques and processes, and mapping and estimation .Thus, these adjustments that are related to big data analytics have been shown in three major aspects: data and analytics processing, big data storage and architecture, ultimately, the big data analysis which are usually implemented for extracting useful insights and effective decisions. Throughout this section every area will be discussed further. Consequently, as big data continues to evolve as such an essential research field and current developments and techniques are constantly being developed, this segment is indeed not exhaustive of all possible options and concentrates on giving a consistent idea, instead of a summary of all potential opportunities and technology.

2.2 Management and Data Storage

When faced with large sums of data, one of the first items organisations have to handle is where or how this data will be processed after it is collected. Structured data collection and extraction approaches historically involve data marts, relational databases, and data warehouses. The use of Extract, Convert, , Load, this data is transferred to storage from operational data stores, software that retrieve Adapt information from the outside sources to meet technological needs, and eventually stack information and store it in the database. Thus, the data is processed, changed and documented before the data gathering and advanced analytics operations are given access.

But the ecosystem in big data demands for skills in analysing models such as Agile, Magnetic, deep (MAD), that further deviate from the elements of a (EDW) environment. Firstly, conventional EDW methods prohibit new data sources from being implemented before they are cleaned and incorporated. Systems of big data must compulsorily need dynamic reactions because of the iniquitousness nature of data now a days, drawing all data types, regardless of the quality performance. In addition, given the rising and exponential number of source of the various data and the complexity of this data analyzes, having large amount of data storage would enable the analysts to rapidly generate the results and adjust the data. This inevitably includes an agile infrastructure, the physical and logical substance of which will synchronize with rapid system evolution. Finally, as existing data analyzes utilize complicated statistical techniques and experts also have to be able to examine huge data sets by digging up or down, a large data database often requires to be deep and end up serving as an advanced runtime algorithm.

So many approaches have been used for big data, ranging from Massive Parallel Processing (MPP) and distributed networks databases to provide high query efficiency and application scalability or in-memory databases.

For the storage and management of unstructured or non-relational data, databases as Not Only SQL (NoSQL) were

worked on. NoSQL databases disparate data processing and storage, as opposed to relational databases. These databases concentrate more on performance scalable data storage and require information administration activities must be implemented in the layer of application rather than written in different languages in databases.

But on the other side of the coin, the key in-memory repositories handle the valuable data in storage memory, removing disk input and output and allowing data-base responses in real time. Rather than using mechanical hard disks, the entire data-base can be housed in silicon-based central memory. Besides, in-memory databases are currently being utilized for cutting edge investigation on large information, particularly to speed the entrance to and scoring of expository models for examination. This gives adaptability to huge information, and speed for revelation examination.

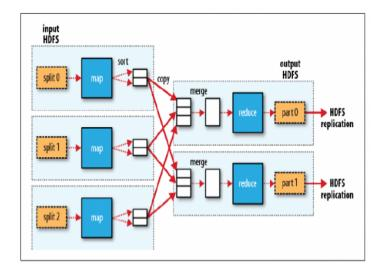
Alternatively, Hadoop provides a foundation for the success of Big Data Analytics that offers consistency and reliability by applying the MapReduce model described in the coming section. The information is recorded in distributed file blocks across several data nodes as well as the name node. Between the data node and the client the name node acts as the supervisor, leading the client to the actual data node containing the data required.

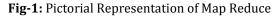
2.3 Processing of Big Data

The analytics processing arises after the big data storage. 4 According to the previous section the big data processing requires critical requirements. The first prerequisite is quick loading of the data. But since file and network or internet traffic correlates mostly with performance of query , throughout data preparation, the time loading time for data must be reduced. The second need is to handle queries quickly. Most queries become crucial in reaction time to fulfil the criteria of high workloads and real time requests. Thereby, even as quantities of queries are increasing rapidly, the data structure should be able to maintain high speeds of query.

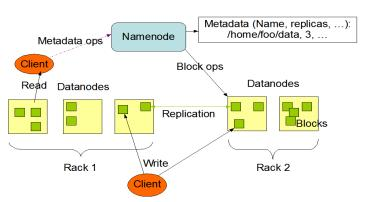
MapReduce is a programming method and a configuration of the software for Java based using distributed computing. The MapReduce algorithm involves two main duties: Map and Reduce. Map prepares a set of data then converts it to some other data set, where unique features are split into tuples.m Second, reduce task, that extracts features using the map as that of an input and converts these other unique lists of information into a tinier subset of list. As implied by the name sequence MapReduce, the reduction task is always done just after map task.

Inside Hadoop the MapReduce feature relies on two distinct nodes: the Work or the job Tracker as well as the Task Tracker nodes. The Job Tracker node is responsible for supplying the 2 function, such as the function that maps that is mapper function as well as the reducer functions to the respective Task Trackers which are available and also for tracking the results.





HDFS Architecture





3. BIG DATA ANALYTICS AND DECISION MAKING

From the viewpoint of a decision-maker, big data 's importance lies in its capacity to deliver valuable facts and expertise, on which to base policy. All throughout years, the managerial and the process of decision-making process has been an essential as well as rigorously coated topic in research.

Big data has become an ever greater asset for businesses. Huge volumes of extremely detailed information from a multitude of sources like scanners, cell phones, rewards programs, the internet and web technologies offer opportunities for companies to produce significant benefits. That's only possible unless the data are appropriately evaluated to uncover valuable insights, enabling organizations to draw mostly on resulting possibilities from the abundance of historical and real time data generated by distribution networks, manufacturing processes, consumer preferences, etc.

In addition, companies are generally in the habit of reviewing relevant documents, such as revenue, imports, and stocks. That being said, there has been an a need evaluate data sources, such as consumer demands and suppliers, but the use of big data will have accumulated insight and know-how. With the rising sizes and forms of complex text on hand, many rational decisions need to be made centered on concrete assumptions from the information.

3.1 Customer Intelligence

Big data analytics holds a lot of business analytics possibility or can benefit immensely retail, financial services and information technology industries. Big data will establish clarity, which make important data easier for investors to navigate in a timely manner. Big data can allow management to identify and classify customers on the basis of specific sociodemographic factors, and to improve customer loyalty and retention rates. It can assist in making more educated business decisions as well as economy different segments based on their preferences, as well as recognize marketing and sales possibilities.

In addition, utilizing SNAs to track brand consumer emotions and recognize prominent people will help companies adapt to patterns and conduct personal selling.

3.2 Supply Chain and Performance Management

For the operations management, huge amount of data is used to predict changes in demand, and adjust their production accordingly. It can profit the production, retail, transportation and communication industries ever more. Organizations can automate replenishment decisions by analyzing stock utilization and geospatial delivery data, that will decrease lead times and reduce delays and cost, and also process disruptions.

One field in which big data analytics can be of interest is success monitoring, where public and healthcare sectors can benefit quickly. Employee performance data could be tracked using the tools of predictive analytics with both the increasing the need improve performance and productivity. This may allow various departments to connect ones strategic goals to the provider or product results, which contribute to greater efficiencies.

3.3 Quality Management and Improvement

Big data may be used for quality assurance, in particular for production, electricity, utility and communications sectors, to improve productivity and decrease costs by enhancing the efficiency of the products and services delivered. For instance, predictive analytics of large datasets are used in the production process to reduce the output uncertainty and to avoid quality problems by delivering early warnings. It can lessen scrap costs and reduce time on the sector, when recognising any interruptions to the manufacturing process already when they happen could save substantial costs.

In addition, healthcare Information technology systems can improve its quality of healthcare services by interacting and incorporating patient information across departments and organizations, while maintaining control measures on confidentiality. Analyzing electronic medical records could even enhance the patient care for individuals, and also create a massive set of data to foresee and correlate treatments and results.

4. CONCLUSION

Throughout this study, we looked at the innovative subject matter of big data, that have gained significant a great deal of interest because of its perception of Opportunities and benefits beyond precedent. In the age of information in which we live, weighty variations are generated globally with high-speed data, but within them there are inherent specifics and trends of secret patterns to be derived and used. Big data analytics can therefore be used to exploit change in business as well as optimize decision-making by trying to apply various statistical methods to big data and exposing powerful knowledge as well as valuable knowledge.

In this age of data overspill, we think Big Data Analytics is really relevant and also provide unpredicted additional insight and this is take advantages by decision-makers in different areas. Big data analytics has the great potential, if successfully utilized and implemented, to provide foundation for advances at the scientific, mathematical and humanist levels.

REFERENCES

[1] Adams, M.N.: Perspectives on Data Mining. International Journal of Market Research 52(1), 11–19 (2010)

[2] Asur, S., Huberman, B.A.: Predicting the Future with Social Media. In: ACM International Conference on Web Intelligence and Intelligent Agent Technology, vol. 1, pp. 492–499 (2010)

[3] Bakshi, K.: Considerations for Big Data: Architecture and Approaches. In: Proceedings of the IEEE Aerospace Conference, pp. 1–7 (2012)

[4] Cebr: Data equity, Unlocking the value of big data. in: SAS Reports, pp. 1–44 (2012)

[5] Cohen, J., Dolan, B., Dunlap, M., Hellerstein, J.M., Welton, C.: MAD Skills: New Analysis Practices for Big Data. Proceedings of the ACM VLDB Endowment 2(2), 1481– 1492 (2009)



[6] Cuzzocrea, A., Song, I., Davis, K.C.: Analytics over Large-Scale Multidimensional Data: The Big Data Revolution! In: Proceedings of the ACM International Workshop on Data Warehousing and OLAP, pp. 101–104 (2011)

[7] Economist Intelligence Unit: The Deciding Factor: Big Data & Decision Making. In: Capgemini Reports, pp. 1–24 (2012)

[8] Elgendy, N.: Big Data Analytics in Support of the Decision Making Process. MSc Thesis, German University in Cairo, p. 164 (2013)

[9] Kubick, W.R.: Big Data, Information and Meaning. In: Clinical Trial Insights, pp. 26–28 (2012)

[10] Mouthami, K., Devi, K.N., Bhaskaran, V.M.: Sentiment Analysis and Classification