# **Study on Document and Data Clustering**

Sulakshana Malwade<sup>1</sup>, Avirup Ghosh<sup>2</sup>, Sagar Parve<sup>3</sup>. Abhishek Pawar<sup>4</sup>, Mukul Lokhande<sup>5</sup>

<sup>1</sup>Professor, Dept of Computer Engineering, MIT polytechnic, Pune, Maharashtra, India <sup>2,3,4,5</sup>Diploma in Computer Engineering, Dept of Computer Engineering, MIT polytechnic, Maharashtra, India

**Abstract** - Document Clustering has the potential to solve data segregation problems, In the Data division based on server intelligence thousands of files are often tested. The data in those files contains irregular texts, analyzing those files by the testers proves to be very difficult. Data Clustering algorithms can make the discovery of new and useful information in the documents being processed. Cluster analysis itself is not a single specific algorithm but a common task to be solved. It can be found with various algorithms that are very different in their concept of what a collection is. Here we suggest a method that applies to compiling documents seized in a police investigation. We describe the proposed method with the K-Means algorithm. Our tests show that computer performance for multiple file scanning is improved. Finally, we present and discuss some tangible results that can be useful to researchers and datasegregated researchers based on server intelligence.

*Key Words*: Big Data, K-means algorithm, Clustering, Data Mining, Document Clustering

## **1.INTRODUCTION**

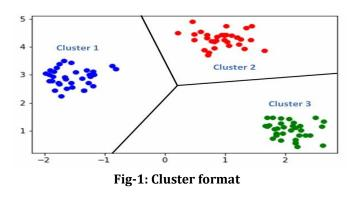
IRIET

The information staff is overwhelmed by the details. The information they need can be scattered across multiple locations, buried in a file system, in their email, or on the web. Traditional algorithms for integration help to expand these broad sources of information and to build meaningful relationships between them. Preparing for common combinations includes adding tokens, deleting stop names, organizing, pruning etc. In this paper, we propose the use of a summary and the creation of a document as a preprocessing need. This method maintains document formatting and uses this information to produce better collections. In addition, file types and summary of the document is used as a basis for merging instead of the whole text. The integration of algorithms using the proposed preprocessing process into formatted documents has resulted in improved and more logical collections.

A good combination of many objectives is one of the most popular, and, at the same time, supervised machine learning problems, occurring in many fields of computer science such as data and mining information, data compression, vector measurement, pattern acquisition and division, Voronoi drawings, recommended engines (RE), etc. The integration process itself allows us to express the different styles and understandings reflected in the input database.

The process of group analysis (CA) allows us to determine the similarities and differences between a particular data, classifying the data in such a way that the same data usually belongs to a particular group or group. For example, we can perform a data collection analysis on a credit card customer to disclose what special offers should be offered to a particular customer, depending on balance and loan terms. In this case, all we have to do is divide all customer data into a number of categories, and then give the same to the same customers. This is usually done by performing random numerical data analysis of data combinations of different values.

The main purpose of making a real collection is to organize a collection of data objects with a vector of n-dimensional numbers corresponding to the number of identical groups, called - "collections". In general, the whole merger problem can be done as a specific job reduction problem. As a function of similarity, various algebraic concepts are used. Euclidean distance between vectors in the ndimensional space Euclidean is one of the most popular ideas used actively in the existing technology of analytical methods that interact with algorithms. The figure below shows an example of making data integration:



Clustering of statistics refers to how data is segregated by different factors such as:

- Content.
- Language.
- Region.
- Туре.

Sorting data by clusters sometimes leads to further data scrutiny. For example, cancer groups may indicate a problem in the environment. Or, it may simply be because the situation is unplanned. Cluster analysis tends to be submissive in most cases; depending on what you see as normal threads in the data. This approach is by no means new to the statistics; if you've ever done a bar graph, you've probably already made collections (even if you didn't call it that). For example, a graph bar showing dog breeds requires you to be classified by breed (Siberian Husky, Border Collie, German Shepherd...) or a price chart that can be grouped with low, medium and high levels.

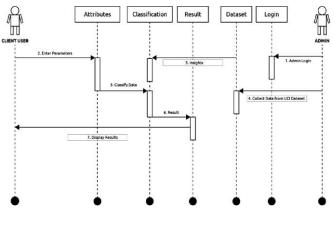


Fig-2: Sequence Diagram

## 2. Literature Survey

[1] Integration, is widely used in data mining, machine learning and pattern detection. This process involves the collection of single and distinct points in a group in that they are the same or different from the points of other groups. Traditional integration methods are being challenged by significant data growth. Therefore, much research is working on proposed novel designs for integration methods that utilize the benefits of Big Data platforms, such as Apache Spark, designed for large data processing and distribution. However, group research based on Spark is still in its early days. In in this systematic study, we investigate existing Spark-based collection methods based on their support for Big Data. In addition, we propose a new taxonomy of Sparkbased integration methods. To the best of our knowledge, no experiments have been performed on Spark's Big Data collection. Therefore, this study aims to present a complete summary of previous studies in the Big Data clustering field using Apache Spark during the period 2010-2020. This study also highlights new research indicators in the field of big data integration.

Extracting useful information from large amounts [2] of data is known as data mining also known as database access (KDD). There are so many sources that process data in such large quantities as social networking sites, camera, sensors etc. This is the main reason why data mining is growing so fast. This paper presents an analysis of the integration techniques and tools used to extract data. Subdivision is a modified learning method in which it identifies a category of unknown objects and the collection of uncollected learning. Integration is the process of separating a set of data objects into subsets. Cone items are very similar and do not differ from other collections. Similarities between objects are calculated using various distance measures such as Euclidean distance, Manhattan range, cosine etc.

[3] Pattern extraction from data and isolation is very important in dealing with a large number of details. Putting the same data into groups is called Data Clustering. The integration of the database to divide the algorithm into different groups as the groups have similarities. This paper presents comparisons between specific literary techniques. Basically, we compare the offline merging techniques that stand out the most: Fuzzy C means mergers, K-means mergers, output combinations, and mountain integrations. The accuracy and performance of the above four are tested in various aspects.

[4] Integration of unattended division of patterns (views, data objects, or object vectors) into groups (collections). The problem of integration has been solved in many cases by researchers in many fields; this demonstrates its widespread appeal and its use as one of the steps in the analysis of test data. However, coexistence is a serious problem with coexistence, and differences in thinking and contexts in different societies have made the transfer of common ideas and methods of action less likely to occur. This paper presents a holistic view of pattern integration from a mathematical pattern perception perspective, with the aim of providing practical and reliable advice on basic concepts accessible to the wider community of co-workers. We present the tax regulation of integration strategies, and identify the cutting points and the latest developments. We also describe some important applications for algorithm integration such as image classification, object recognition, and data acquisition.

[5] Integration is one of the most important methods of data mining. It can be divided into several categories or categories according to certain rules, which makes the data objects of the same category very similar, and the different data elements are very different. In this paper, the integration algorithm is analyzed and compared in detail, and summarizes the advantages and disadvantages of this algorithm. In most applications, the similarity between the data objects in one collection is very high. They have the same or similar characteristics in other aspects. They can therefore be used collectively to address or analyze, which is also the most important aspect of meeting activities. By combining data objects, we can determine the relationship between the data distribution pattern and the number of data symbols.

[6] In this paper, the author has researched Big Data technology and integration algorithms, in which we have explained the advantages and disadvantages of each algorithm in the Big Data context. They also related our reviews to IoT research and discussed the relationship between Big Data, merging algorithms and IoT. Based on the review, they proposed a set of research challenges addressing emerging research topics and research questions on data integration on IoT, the power of Big Data application on IoT, the role of IoT communication, and machine learning applications. Research challenges can be seen as a research agenda to guide future research across all Big Data communities and IoT communities.

## 3. Methodology

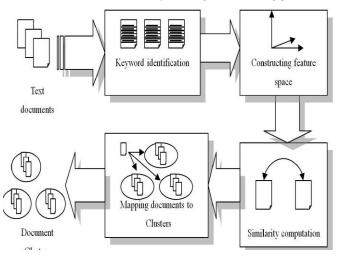
The first details that are considered as the draft input are text-based texts. Each word has a corresponding appearance frequency. Before importing data into a data conversion module, words are processed using a variety of methods, including the base, deleting stops, orthographic modifications, and marking writing and replacement. Words not included in WordNet, a lexical database of English words, are extracted from the database in this module.

**Data conversion data**: The data conversion module uses the title model in the input document you want to convert it into a compressed presentation according to its themes. In this way we can deal with the high and small magnitude of literary symbols. The title modeling is based on the assumption that each document is defined as a random mix of topics P ( $\theta \mid d$ ) and each topic  $\theta$  as an international distribution based on the terms P ( $w \mid \theta$ ). The number of themes N and the number of terms in each NW article are defined by the user and indicate the extent to which the hidden topics are created. Since the data modification module is not part of the proposed integration method, any theme modeling method can be used as part of this module, such as a plugin. Model textbooks offer hundreds of modified models in a variety of contexts.

**LDA**: Latent Dirichlet Allocation is a widely used method of extracting semantic data from documents and creating a feature vector for each document. The LDA creates a collection of N $\theta$  headings, each presented with a NW word group, using words that appear in a set of specific texts. Distribution of the term P ( $\theta \mid d$ ) and the distribution of the term P ( $w \mid \theta$ ) are estimated from the unbaked copy of text D using Dirichlet key

**BigARTM**: BigARTM is an open-source library of standard multimodal themes for large clusters, based on a nonBayesian multicriteria process - Additive Regularization of Topic Models, ARTM [40]. It is a distributed distribution that has been proven to be very fast and suitable for large collections of documents.

**Lda2vec:** Ida2vec is an in-depth learning model based on the creation of articles by combining Dirichlet article models with word embedding. Create a context vector by adding a document vector structure with the word vector, which is read simultaneously during the training process.



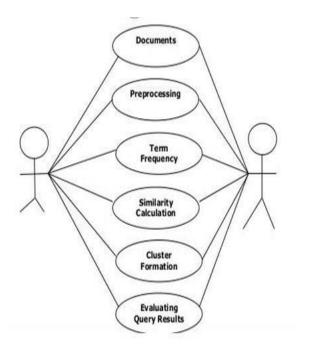


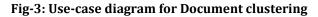


#### Data separation module:

The numerical vectors created by the data modification module, e.g., a combination of topics P ( $\theta \mid d$ ) calculated by the title modeling process, are broken down into B-sections by assigning each value to the bin based on the closed space where it belongs. By using alphabets to represent drums, numerical protectors are converted into letter carriers, which form the input data in the merging process. In fact, it is the pressure lost when the number of drums B is selected based on the amount of information we want to consider in the model.

**K-means:** It is one of the easiest and most popular ways to learn about the machine there. It is an unmanaged algorithm as it does not use labeled data, to us it means that not a single text belongs to a class or group. It is a method of combining an algorithm that divides data into a number of K groups. The concept of this algorithm is that collections will be defined by K centroids, where each centroid is a point representing the center of the collection. This algorithm works effortlessly, in which initially each centroid is randomly placed in the vector space of the database and then upgrades to the center of the nearest points. In each new iteration the distance between each centroid and points is calculated and the centroids move again to the center of the nearest point. The algorithm is completed when the position or groups no longer change or when the distance to the centroids changes does not exceed the predefined limit.





### 4. Future Scope

Clustering is an effective machine learning method that you can use to improve your business processes. Although these processes are not necessary, you can use them differently to understand your customers and improve customer purchasing experience in your store. By analyzing, printing and identifying your customers using machine learning, you will ultimately build a loyal customer base with a proven return on investment.

#### **5. CONCLUSIONS**

The main aim of text document clustering was the grouping the similar documents into a cluster. In this paper we have compared various clustering algorithms and clustering techniques. When compared to K-Means clustering. The KMeans and K-Means test results using DR algorithm integration techniques using test methods such as accuracy, recall, accuracy and f-measure are discussed in this paper. Each document clustering algorithms has different complexity and their tone of results vary as well. It seems that the most promising algorithms are hybrid methods like bisecting k-means. This algorithm has superior performance than partitional clustering algorithm without significant increase in complexity. The integration algorithm should be selected according to the available time, the hierarchical algorithms are welldefined, while the algorithms are part of the online computation.

#### REFERENCES

- [1] Mozamel M. Saeed, Zaher Al Aghbari and Mohammed Alsharidah, "Big data clustering techniques based on Spark: a literature review"
- [2] Sachin Sirohi, Naveen Kumar, Anuj Kumar, "A DETAILED STUDY ON CLUSTERING TECHNIQUES AND TOOLS FOR DATA MINING"
- [3] Himanshu Mishra, Shuchi, Shashi Prakash Tripathi, "A Comparative Study of Data Clustering Techniques"
- [4] A.K. JAIN, M.N. MURTY, P.J. FLYNN," Data Clustering: A Review"
- [5] Rui Wang, Jinguo Wang, Na Wang, "Research on clustering algorithm"
- [6] Hind Bangui, Mouzhi Ge and Barbora Buhnova, "Exploring Big Data Clustering Algorithms for Internet of Things Applications"